

Perpetual torus exploration by myopic luminous robots

Omar Darwich, Ahmet-Sefa Ulucan, Quentin Bramas, Anissa Lamani, Anaïs Durand, Pascal Lafourcade

▶ To cite this version:

Omar Darwich, Ahmet-Sefa Ulucan, Quentin Bramas, Anissa Lamani, Anaïs Durand, et al.. Perpetual torus exploration by myopic luminous robots. Theoretical Computer Science, 2023, 976, pp.114143. 10.1016/j.tcs.2023.114143 . hal-04323448

HAL Id: hal-04323448 https://uca.hal.science/hal-04323448v1

Submitted on 3 Feb 2025

HAL is a multi-disciplinary open access archive for the deposit and dissemination of scientific research documents, whether they are published or not. The documents may come from teaching and research institutions in France or abroad, or from public or private research centers. L'archive ouverte pluridisciplinaire **HAL**, est destinée au dépôt et à la diffusion de documents scientifiques de niveau recherche, publiés ou non, émanant des établissements d'enseignement et de recherche français ou étrangers, des laboratoires publics ou privés.



Distributed under a Creative Commons Attribution - NonCommercial - NoDerivatives 4.0 International License

Perpetual Torus Exploration by Myopic Luminous Robots*

Omar Darwich^a, Ahmet-Sefa Ulucan^c, Quentin Bramas^b, Anissa Lamani^b, Anaïs Durand^d, Pascal Lafourcade^d

^aUniversity of Toulouse, CNRS, LAAS,France ^bUniversity of Strasbourg, CNRS, ICUBE, France ^cUniversity of Strasbourg, France ^dUniversity Clermont Auvergne, CNRS UMR 6158, LIMOS, France

Abstract

We study perpetual torus exploration for swarms of autonomous, anonymous, uniform, and luminous robots. We consider robots with only few capabilities. They have a finite limited vision (myopic), they can only see robots at distance one or two. We show that the problem is impossible with only two luminous robots and also with three oblivious robots (without light). We then address the problem assuming luminous robots (resp. oblivious) with visibility range one (resp. two). We design optimal solutions with respect to both the number of robots and colors when robots share a common chirality and have, respectively, vision one and two. We also present an optimal solution with respect to the number of robots when they are endowed with vision one and share no common chirality. Finally, we propose a solution for the case in which robots are oblivious, have vision two, and no common chirality that uses one additional robot.

Keywords: Perpetual Exploration, Luminous robots, Torus-shaped network.

1 1. Introduction

In the last decade, swarm robotics has drawn a lot of attention. Inspired by natural systems, a lot of investigations focused on how to reproduce autonomous behaviors observed in nature within artificial systems. Given a collection of autonomous mobile entities called robots, the main focus is to determine the minimum hypothesis in order for the robots to solve a given task. Robots can evolve either on a continuous 2D plane on which they can freely move or on a discrete universe, generally represented by a graph, where nodes indicate possible locations of the robots and the edges the possibility for the robots to move from one node to another.

In this paper, we assume that the mobile robots are autonomous (*i.e.*, there is no central authority to coordinate their move), anonymous (*i.e.*, they have no identity),

Preprint submitted to Elsevier

^{*}Preliminary results appearing in this paper were presented at SSS2022 [7].

Email addresses: omar.darwich@laas.fr (Omar Darwich),

ahmet-sefa.ulucan@etu.unistra.fr (Ahmet-Sefa Ulucan), bramas@unistra.fr (Quentin Bramas), alamani@unistra.fr (Anissa Lamani), anais.durand@uca.fr (Anaïs Durand), pascal.lafourcade@uca.fr (Pascal Lafourcade)

uniform (*i.e.*, they all execute the same algorithm), and luminous (*i.e.*, they are en-12 dowed with lights of different colors). Moreover, they cannot communicate directly but 13 are endowed with visibility sensors allowing them to sense their environment within a 14 certain distance called visibility range. We assume myopic robots that can only sense 15 at small distances. Robots operate in the well-known LCM model. That is, they op-16 erate in cycles that comprise three phases: Look, Compute, and Move. During the 17 first phase (Look), robots take a snapshot of their environment using their visibility 18 sensors. In the second phase (Compute), based on the taken snapshot, they first de-19 cide whether to move or remain idle and then whether they change their color. If they 20 decide to move, they compute a neighboring destination. Similarly, they compute a 21 new color if they decide to change it. Finally, in the last phase (Move), they move 22 to the computed destination (if any) and change their color (if they decided to). We 23 consider the fully synchronous model (FSYNC) in which all robots execute the LCM 24 cycle synchronously and atomically. 25

In the following, we investigate the case in which the robots have to solve the perpetual exploration problem. In this problem, robots evolve in a discrete universe and have to ensure that each location (node) is visited by at least one robot infinitely often. We are interested in torus-shaped networks and focus on optimal exclusive solutions with respect to both the visibility range and the number of robots. Exclusiveness adds an additional constraint on robots' behavior as they can neither occupy the same node simultaneously nor traverse the same edge at the same time.

33 2. Related work

The exploration problem is considered one of the benchmarking tasks when it 34 comes to robots evolving on graphs. Various topologies have been considered: lines 35 [15], rings [1, 10, 13, 16, 17], tori [12], grids [2, 4, 5, 11], cuboids [3], and trees 36 [14]. Two variants of the problem have been investigated: (i) the perpetual explo-37 ration problem [1, 2, 3, 18], considered in this paper, which requires the robots to visit 38 each node of the graph infinitely often and (ii) the terminating exploration problem 39 [14, 15, 16, 13, 10, 12, 11] which requires the robots to visit each node of the graph at 40 least once and then stop moving. 41

Most of the investigations consider robots with unlimited visibility range allowing 42 them to observe every node of the system [14, 1, 2, 15, 16, 13, 12, 11]. Robots are in 43 this case oblivious (*i.e.*, they cannot remember past actions) and have to solve the termi-44 nating exploration problem. Myopic robots have also been considered in both variants 45 of the problem [17, 10, 4, 6, 9]. When it comes to the perpetual exploration problem, 46 an additional assumption has an impact on the feasibility of the task and the optimality 47 of the proposed solutions. This assumption endows the robots with a common chirality. 48 In fact, chirality is usually assumed when robots evolve in the continuous 2D Euclidean 49 plan but some investigations have also considered it recently in the discrete universe. 50 On finite grids, it has been shown that two (resp. three) synchronous robots with three 51 colors (resp. one color) are sufficient to solve the problem when robots have visibility 52 one and share a common chirality [6]. The case in which robots have no common chi-53 rality was investigated in [18]. It was proven that the problem is not solvable with only 54 two robots having a finite number of colors and a finite visibility range. An optimal 55

Finite grid						
Chirality	Visibility	# Robots	# Colors	Algorithm		
yes	finite	1	finite	Impossible [6]		
yes	finite	2	1	Impossible [6]		
no	1	2	finite	Impossible [18]		
yes	1	2	3	[6]		
yes	2	2	2	[6]		
yes	2	3	1	[6]		
no	1	3	3	[18]		
no	2	5	1	[18]		
Infinite grid						
no	1	finite	1	Impossible [4]		

Table 1: Summary of previous results in the finite grid and an impossibility result in the infinite grid that can be extended to the torus case.

solution is also presented using only three robots having a visibility range one, using
 only three colors. The case in which robots are oblivious and have a visibility range 2
 was solved using five robots. Table 1 summaries the previous results on finite grids.

In the case of infinite grids, assuming robots with visibility range one and few 59 colors (O(1)), five (resp. six) synchronous robots are necessary and sufficient to solve 60 the problem with (resp. without) the common chirality assumption [4, 5]. In particular, 61 it has been shown that it is impossible for a finite number of robots having a single 62 light color and a visibility range 1 to travel an arbitrary distance [4], which directly 63 implies the same impossibility results in our model (see Table 1). Finally, in the case 64 of cuboids, it has been shown in [3] that three synchronous robots with a common 65 chirality endowed with five colors are necessary and sufficient to solve the perpetual 66 exploration problem. 67

Contributions. We first present two impossibility results in the torus: we start by show-68 ing that the perpetual torus exploration problem is not solvable with only two robots 69 if the number of colors is finite and their visibility range is limited. This impossibility 70 result has some similarity with the impossibility results in infinite grids, however, the 71 main challenge was to account for the possibility for robots to explore the entire torus 72 by always moving in the same direction. The impossibility comes from the fact that 73 this direction follows a vector with integer values, which is shown not to be sufficient 74 in tori whose size is a multiple of the vector component. We then show that three obliv-75 ious robots (*i.e.*, robots with a single light color) are not sufficient to solve the perpetual 76 exploration problem (PTE), using the previous results and the fact that two oblivious 77 robots cannot travel an arbitrary distance. 78

⁷⁹ Next, we focus on the case in which robots have visibility range one and propose ⁸⁰ two solutions: A_1 which is optimal with respect to both the number of robots and ⁸¹ the number of colors when robots share a common chirality and A_2 which remains ⁸² optimal with respect to the number of robots for the case in which robots are completely ⁸³ disoriented (they do not share a common chirality). These algorithms explore the torus

Chirality	Visibility	# Robots	# Colors	Algorithm
yes	finite	2	finite	Impossible (Thm. 1)
yes	finite	3	1	Impossible (Thm. 2)
yes	1	3	2	Algorithm A_1
no	1	3	3	Algorithm \mathcal{A}_2
yes	2	4	1	Algorithm A_3
no	2	5	1	Algorithm \mathcal{A}_4

Table 2: Summary of our results.

⁸⁴ row by row, in a way that is similar to the ones used in [6] for the case of finite grids. ⁸⁵ However, the lack of boundary makes the solutions different: A_1 requires one more ⁸⁶ robot compared to the best-known algorithm in finite grids and A_2 works with the ⁸⁷ same number of robots but using a different technic.

Then, we address the case in which robots have visibility range two and propose again two solutions: A_3 which is optimal with respect to both the number of robots and the number of colors when robots share a common chirality and A_4 for the case in which robots are completely disoriented. Table 2 summarizes our contribution. This paper is an extension of the conference paper [7], where we have only considered the case with a common chirality. In this paper, we have new algorithms where the robots do not share a common chirality.

95 3. Model

99

100

We consider a set of n > 0 robots located on a *torus*. A graph G = (V, E) is a $(\mathcal{C}, \mathcal{R})$ -torus (or torus for short) if $|V| = \mathcal{C} \times \mathcal{R}$ and for any $v_{(i,j)} \in V$; $i \in [0, \mathcal{C} - 1]$, $j \in [0, \mathcal{R} - 1]$:

• $\{v_{(i,j)}, v_{(i+1) \mod C, j)}\} \in E$, and

• $\{v_{(i,j)}, v_{(i,(j+1) \mod \mathcal{R})}\} \in E.$

The order of the nodes of G forms a coordinate system. For example, node $v_{(i,j)}$ is at coordinate (i, j), or, the node is at column *i* and row *j*. For simplicity, we note node (i, j) instead of $v_{(i,j)}$. This order/coordinate is used for the analysis only, *i.e.*, robots cannot access it.

At each time instant called a *round*, the robots synchronously perform a *Look*-105 Compute-Move cycle. In the Look phase, a robot gets a snapshot of the subgraph 106 induced by the nodes within distance $\Phi \in \mathbb{N}^*$ from its position. Φ is called the *visibil*-107 ity range of the robots. The snapshot is not oriented in any way as the robots do not 108 agree on a common North. However, it is implicitly ego-centered since the robot that 109 performs a Look phase is located at the center of the subgraph in the obtained snapshot. 110 Robots agree on a common chirality. Then, each robot *computes* a destination (either 111 Up, Left, Down, Right or Idle) based only on the snapshot it received. Finally, it moves 112 towards its computed destination. We also assume that robots are *opaque*, *i.e.*, they ob-113 struct visibility in such a way that if three robots are aligned, the two extremities cannot 114

see each other. We forbid any two robots to occupy the same node simultaneously. A node is *occupied* when a robot is located at this node, otherwise it is *empty*.

Robots may have *lights* with different colors that can be seen by robots within distance Φ from them. We denote by *Cl* the set of all possible colors. For simplicity, we assume that all tore has dimensions $C \times R$ where $C, R \ge n\Phi + 1$.

The *state* of a node is either the color of the light of the robot located at this node, if it is occupied, or \perp otherwise. In the Look phase, the snapshot includes the state of the nodes (within distance Φ , including its current node). During the Compute phase, a robot may decide to change the color of its light.

In all our algorithms, we also prevent any two robots from traversing the same edge simultaneously. Since we already forbid them to occupy the same position simultaneously, this means that we additionally prevent robots from swapping their position. Algorithms verifying this property are said to be *exclusive*. However, to be as general as possible, we do not make this additional assumption in our impossibility results.

¹²⁹ In the following, we borrow some of the definitions already presented in [18].

130 Configurations

A configuration C in a torus G(V, E) is a set of pairs (p, c), where $p \in V$ is an occupied node and $c \in Cl$ is the color of the robot located at p. A node p is empty if and only if $\forall c, (p, c) \notin C$. We sometimes just write the set of occupied nodes when the colors are clear from the context.

135 Views

We denote by G_r the globally oriented view centered at the robot r, *i.e.*, the subset 136 of the configuration containing the states of the nodes at distance at most Φ from r, 137 translated so that the coordinates of r is (0,0). We use this globally-oriented view in 138 our analysis to describe the movements of the robots: when we say "the robot moves 139 Up", it is according to the globally oriented view. However, since robots do not agree 140 on a common North, they have no access to the globally oriented view. When a robot 141 looks at its surroundings, it instead obtains a snapshot. To model this, we assume that 142 the *local view* acquired by a robot r in the Look phase is the result of an arbitrary *indis*-143 *tinguishable transformation* on G_r . The set \mathcal{IT} of indistinguishable transformations 144 contains the rotations of angle 0 (to have the identity), $\pi/2$, π and $3\pi/2$, centered at 145 r. If the robots do not agree on a common chirality, then \mathcal{IT} also contains a reflection 146 and its combinations with the rotations. Moreover, since robots may obstruct visibil-147 ity, the function that removes the state of a node u if there is another robot between u148 and r is systematically applied to obtain the local view. Finally, we assume that robots 149 are *self-inconsistent*, meaning that different transformations may be applied at differ-150 ent rounds. In more detail, the adversary can choose a different transformation at each 151 round as opposed to *self-consistent* robots where the transformation applied for a given 152 robot does not change during the execution. 153

It is important to note that when a robot r computes a destination d, it is relative to its local view $f(G_r)$, which is the globally oriented view transformed by some $f \in \mathcal{IT}$. So, the actual movement of the robot in the *globally oriented view* is $f^{-1}(d)$. For example, if d = Up but the robot sees the torus upside-down (f is the π -rotation), then the robot moves $Down = f^{-1}(Up)$. In a configuration $C, V_C(i, j)$ denotes the globally oriented view of a robot located at (i, j).

160 Algorithm

An algorithm \mathcal{A} is a tuple (Cl, Init, T) where Cl is the set of possible colors, Init is a mapping from any considered torus to a non-empty set of initial configurations in that torus, and T is the transition function $Views \rightarrow \{Idle, Up, Left, Down, Right\} \times Cl$, where Views is the set of local views. When the robots are in Configuration C, a configuration C' obtained after one round satisfies: for all $((i, j), c) \in C'$, there exists a robot in C with color $c' \in Cl$ and a transformation $f \in \mathcal{IT}$ such that one of the following conditions holds:

- 168 $((i, j), c') \in C$ and $f^{-1}(T(f(V_C(i, j)))) = (Idle, c),$
- $(((i-1) \mod \mathcal{C}, j), c') \in C \text{ and } f^{-1}(T(f(V_C((i-1) \mod \mathcal{C}, j)))) = (Right, c),$
- $(((i+1) \mod \mathcal{C}, j), c') \in C$ and $f^{-1}(T(f(V_C((i+1) \mod \mathcal{C}, j)))) = (Left, c),$
- $((i, (j-1) \mod \mathcal{R}), c') \in C$ and $f^{-1}(T(f(V_C(i, (j-1) \mod \mathcal{R})))) = (Up, c),$ or
- $((i, (j+1) \mod \mathcal{R}), c') \in C$ and $f^{-1}(T(f(V_C(i, (j+1) \mod \mathcal{R})))) = (Down, c).$

We denote by $C \mapsto C'$ the fact that C' can be reached in one round from C (*n.b.*, \mapsto

is then a binary relation over configurations). An execution of Algorithm A in a torus

¹⁷⁶ G is then a sequence $(C_i)_{i \in \mathbb{N}}$ of configurations such that $C_0 \in Init(G)$ and $\forall i \ge 0$, ¹⁷⁷ $C_i \mapsto C_{i+1}$.

Definition 1 (Perpetual Torus Exploration). An algorithm \mathcal{A} solves the Perpetual Torus Exploration (*PTE*) problem if in any execution $(C_i)_{i \in \mathbb{N}}$ of \mathcal{A} and for any node $(i, j) \in$ V of the torus and any time t, there exists t' > t such that (i, j) is occupied in $C_{t'}$.

Notations. $\vec{t}_{(i,j)}(C)$ denotes the translation of the configuration C of vector (i,j).

182 4. Impossibility results

Lemma 1. Let \mathcal{A} be an algorithm using a set of n > 0 robots. If \mathcal{A} solves the exploration problem for any torus then, there exists a torus such that for any execution $(C_i)_{i \in \mathbb{N}}$ of \mathcal{A} on this torus, there is a configuration C_i such that the distance between the two farthest robots is at least $2\Phi + 3$.

Proof. We proceed by contradiction. Assume, there is an algorithm A that solves the 187 PTE problem and let 0 < B be the farthest any of the robots will be from each other, in 188 any torus. Let $(C_i)_{i \in \mathbb{N}}$ be the execution of \mathcal{A} on a very large torus $\mathcal{C}, \mathcal{R} \gg B$. When 189 all robots are at distance at most B, then the occupied positions are included in a square 190 sub-grid of size $B \times B$. Since the number of possible configurations included in a sub-191 grid of size $B \times B$ is finite, there must be two indices t_1 and t_2 , when the positions and 192 colors of the robots in the corresponding sub-grids are the same, formally, such that 193 $C_{t_2} = \vec{t}_{(i,j)}(C_{t_1})$ and $t_1 < t_2$ for a given translation $\vec{t}_{(i,j)}$. By making the adversary 194 choose the same rotation, the movements done by the robots in configurations C_{t_1} and 195 C_{t_2} are the same as each robot has the same globally oriented view in both configu-196 rations, only their positions on the torus change. Thus $C_{t_2+1} = \vec{t}_{(i,j)}(C_{t_1+1})$ and so 197

on so forth, so that $\forall x, C_{t_2+x} = \vec{t}_{(i,j)}(C_{t_1+x})$. We obtain that the configurations are periodic with period $p = t_2 - t_1$, up to translation.

Assume that the torus being explored is of dimensions $C \times \mathcal{R}$ such that $C = 3np^3 \max(|i|, 1)$ and $\mathcal{R} = 3np^3 \max(|j|, 1)$. The dimensions of the torus are proportional to the non-null scalar components of translation $\vec{t}_{(i,j)}$ *i.e.*, $i3np^3 \equiv 0 \mod C$ and $j3np^3 \equiv 0 \mod \mathcal{R}$. This means that,

$$(\vec{t}_{(i,j)})^{3np^3}(C_{t_1}) = \vec{t}_{(i3np^3,j3np^3)}(C_{t_1}) = \vec{t}_{(0,0)}(C_{t_1}) = C_{t_1}.$$

Since translation $\vec{t}_{(i,j)}$ is performed in p rounds, after $p \times 3np^3 = 3np^4$ rounds, all robots will retake their initial positions, so the whole configuration is periodic with period $3np^4$. In this setting, a node is visited infinitely often if and only if it is visited between round t_1 and $t_1 + 3np^4$. Now we have to prove that some nodes are left unvisited between round t_1 and $t_1 + 3np^4$.

Between time t_1 and $t_1 + 3np^4$, each robot visits at most $3np^4$ nodes, hence all the robots visit at most $n \times 3np^4$ nodes after t_1 . However, there are at least $9n^2p^6 \le C \times \mathcal{R}$ nodes in the torus. Hence, there exist some nodes which are not visited infinitely often, which is a contradiction.

Note that we only proved there are some nodes that are not perpetually visited. 213 Nevertheless, observe that at most nt_1 nodes are visited before t_1 and we can increase 214 arbitrarily the chosen period p by a factor $f \in \mathbb{N}^*$ without changing the result (in 215 particular t_1 does not depend on f). By taking $f \ge 1$ such that $9n^2(fp)^6 - 3n^2(fp)^4 > 1$ 216 nt_1 , we have that the number of visited nodes (before or after t_1) is $nt_1 + 3n^2(fp)^4$ 217 and is smaller than the number of nodes in the torus $(9n^2(fp)^6)$, hence there is at 218 least one node that is never visited. This implies that the impossibility also holds for 219 non-perpetual algorithms as well (where each node must be visited at most once). 220

We restate the following lemma proven in [5].

Lemma 2. A robot with a self-inconsistent compass that sees no other robot, either stays idle or the adversary can make it alternatively move between two chosen adjacent nodes.

Theorem 1. In a torus, it is impossible to solve the exploration problem with two myopic robots equipped with self-inconsistent compasses that agree on a common chirality.

Proof. By Lemma 1, there is a torus and a configuration where the two robots are at distance $2\Phi + 3$ from each other. In this case, the two robots are isolated. By Lemma 2, the two robots will remain idle or the adversary can make them alternatively move between two nodes, never being in vision from each other and never visiting another node.

Theorem 2. In a torus, it is impossible to solve the exploration problem with three anonymous, oblivious, and myopic robots equipped with self-inconsistent compasses that agree on a common chirality. Proof. By Lemma 1, there is a torus and a configuration where the distance between the two farthest robots is $2\Phi + 3$ from each other. We have one of the two following possibilities, (i) there are three isolated robots, or (ii) there is an isolated robot and two robots in vision from each other.

In the first case, it is easy to see that the three isolated robots cannot explore the
torus because, by Lemma 2, they have to stay idle or the adversary can make them
alternatively move between two nodes, never being in vision from each other and never
visiting another node.

In the second case, the two robots that see each other cannot travel together in a direction (because they have the same view). All they can do is get either closer to each other or further from each other. Formally, there is a point P at the middle of the two robots and, if they stay in vision, they will always be at the same distance from that point. The two robots can explore a subgrid $\Phi \times \Phi$ centered at a given middle point. This point is at distance at least $\frac{3\Phi}{2} + 2$ from the isolated robots.

If the two robots in vision get isolated from one another, they will be at distance $\frac{\Phi}{2} + 1$ from the middle point. In this case, the closest robot to the originally isolated robot will be at distance $\Phi + 1$. Now the three robots are isolated, and, as in the first case, they cannot explore the torus.

5. A generic proof for our algorithms

Proving that our algorithms are correct is at the same time very intuitive when looking at the provided animations [8] and sometimes very tricky, especially when it involves algorithms using ambiguous moves, since the adversary could choose a problematic execution that is not easy to construct by hand. To help the reader, we provide in this section a generic proof that we use to prove the correctness of our algorithms.

In the theorem, we consider that the rows of the torus (*i.e.*, the set of nodes having the same y-coordinate) are indexed from 0 to $\mathcal{R} - 1$, and we consider the index modulo \mathcal{R} so that index i and $i + \mathcal{R}$ refers to the same row. Observe that in the following theorem, the value of t_x can be arbitrary. Since a torus is invariant by translation, we can index the rows so that the bottom-most robot is on the row with index 0.

Theorem 3. Let A be an algorithm, $t_y \in \mathbb{Z}$ and i a row index. If, in any execution, after a finite number of rounds, the configuration is the same as the initial configuration, but translated by a vector (t_x, t_y) (for some $t_x \in \mathbb{Z}$), and the $|t_y|$ consecutive rows from index i to index $i + |t_y| - 1$ have been visited, then A solves the PTE problem.

Proof. Take an arbitrary execution of A. By assumption, after a finite number of 270 rounds, say t, the configuration is the (t_x, t_y) -translation of the initial configuration 271 and rows with indexes $i, \ldots i + |t_y|$ have been visited. Since the topology is a torus, 272 the same property is true from round t. So after a finite number of rounds, say t', the 273 configuration is the same as in round t but translated by (t'_x, t_y) (observe that t' and 274 t'_x are not necessarily equal to t and t_x , respectively, but t_y is fixed regardless of the 275 execution). Also, the rows with indexes $i + |t_y|, \ldots, i + 2|t_y|$ have been visited since 276 the index i does not depend on the execution by assumption, but only on the initial 277

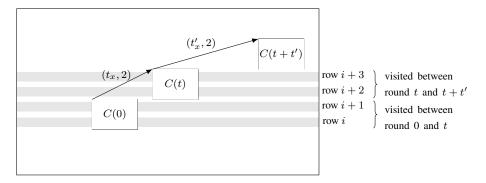


Figure 1: Illustration of the exploration using our generic theorem. C(t) is the same configuration as C(0) but translated by $(t_x, 2)$. An execution starting from configuration C(t) is the same as an execution starting from configuration C(0), but translated by $(t_x, 2)$. Hence, if rows i, i + 1 are visited between round 0 and t, then rows i + 2, i + 3 are visited between round t and t'. Observe that t' and t'_x are not necessarily equal to t and t_x , respectively.

configuration. Hence, if the initial configuration is translated by (t_x, t_y) , then the rows 278 that are visited are also translated by (t'_x, t_y) (for some $t'_x \in \mathbb{Z}$, but since we consider 279 the entire rows, so only the y-coordinate is important). Figure 1 illustrates this process. 280 So the configuration at round t + t' is the $(t_x + t'_x, 2t_y)$ -translation of the initial 281 configuration and $2|t_y|$ consecutive rows have been visited from index *i* to index $2|t_y|$. 282 By repeating the same process $\left\lceil \frac{\mathcal{R}}{|t_y|} \right\rceil$ times, after a finite number of rounds, the entire torus is visited, and the same process continues. This means that the algorithm solves 283 284 the PTE problem. \square 285

²⁸⁶ Clearly, the same theorem is true if we swap rows and columns *i.e.*, if after t rounds ²⁸⁷ the configuration is the (t_y, t_x) -translation of the initial configuration and $|t_y|$ consec-²⁸⁸ utive columns have been visited, then \mathcal{A} solves the PTE problem.

289 6. Visibility range one

We address in this subsection the case in which robots have visibility range one. We propose two algorithms; A_1 which takes advantage of chirality and A_2 which guarantees perpetual exploration even without chirality with a single additional color with respect to A_1 .

294 6.1. The case with chirality

295

We present an algorithm, denoted by A_1 , which assumes a visibility range one and uses three robots and two colors. By Theorem 1, A_1 is optimal w.r.t. the number of robots, and by Theorem 2, A_1 is also optimal w.r.t. the number of colors. Animations are made available online [8] to help the reader visualize the algorithm.

The idea of the algorithm is to make the robots alternate between exploring a row and exploring a column. To explore the whole torus, robots move so that all the



Figure 2: Rules for moving straight.

nodes of the torus are explored infinitely often. More precisely, after exploring row r_i and column c_j , the robots will proceed at exploring row $r_{i-1 \mod \mathcal{R}}$ and then column $c_{j-1 \mod \mathcal{C}}$ and so on. Observe that, to apply our generic Theorem 3, we only need to show that we visit an entire row when we reach the same configuration translated by a vector $(t_x, 1)$.

Initially, the robots are co-linear with respectively color L, F, F, ¹ as shown in the first configuration in Figure 4. The line of the torus on which they are located is considered as a row. The robot with color F, which does not sense the robot of color L, moves up changing its color to L while the two other robots move along their current row in the following manner: the robot initially with color L moves away from the one with color F and the remaining robot just follows it. This initial sequence of configurations is presented in Figure 4.

To explore a row (resp. column), one robot stays idle while the two others travel in 314 a straight line along the nodes of the row (resp. column) being explored until they reach 315 the idle robot. The idle robot is located on a neighboring row (resp. column). The idle 316 robot has color L and is called the *landmark*. The two robots traveling together in a 317 straight line have different colors. One robot, called the *follower*, has color F and the 318 other robot, called the *leader*, has color L. To explore a row (resp. column), the two 319 robots have to be next to each other on that row (resp. column). The follower always 320 follows the leader and the leader always moves away from the follower. This is done 321 by executing the rules presented in Figure $2.^{2}$ 322

The tricky part of this algorithm is how robots switch from exploring a column to exploring a row and *vice versa*. Initially, the traveling group visits a row and leaves behind a robot (aka the landmark). When they reach the landmark again (after C - 2rounds), the landmark is on the left side (from their perspective). By executing the rules presented in Figure 3, the robots make a turn and a new traveling group is formed. The corresponding sequence of configurations is presented in Figure 5. The previous leader becomes the new landmark.

The robots proceed to explore the column and after $\mathcal{R} - 1$ more rounds, the leader reaches the landmark. By executing the rules presented in Figure 7, the robots make a turn and a new traveling group is formed. The corresponding sequence of configurations is presented in Figure 6. At the end of the sequence, the whole configuration is the same as the initial configuration, but translated by vector (-1, -1), so the same

¹Note that any reachable configuration can be an initial configuration

²In all figures, colored letters inside nodes indicate the color of the robots occupying the nodes. Moreover, when a colored letter is given next to a node, it indicates which color the robot will take in the next round.

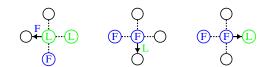


Figure 3: Rules for switching from visiting a row to visiting a column.

³³⁵ process continues forever.

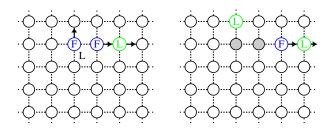


Figure 4: Sequence of configurations executed from the initial configuration. The gray nodes show the visited nodes of the row with index 0, the row where the robots are initially located

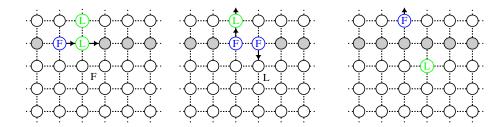


Figure 5: Sequence of configurations when moving from exploring a row to exploring a column. The gray nodes show the visited nodes of the row with index 0, the row where the robots are initially located

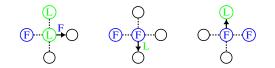


Figure 7: Rules for switching from visiting a column to visiting a row.

It is important to note that every node on a column/row is visited during the exploration of that column/row. Also, the landmark moves two nodes to the left and one node up when going from exploring a column to exploring a row. And, it moves one

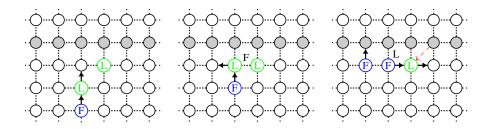


Figure 6: Sequence of configurations when robots move from exploring a column to exploring a row. The gray nodes show the visited nodes of the row with index 0, the row where the robots are initially located. The red dashed arrow highlights the movement of the landmark since the initial configuration.

node to the right and two nodes downward when going from exploring a row to explor ing a column. This means that between two consecutive columns (rows) exploration,
 the landmark moves one node to the left and one node downward.

Theorem 4. A_1 solves the PTE problem with three robots and two colors.

Proof. As we saw, starting from an initial configuration, the traveling group always 343 visits the entire row they started from and reaches the landmark again after C-2 rounds. 344 Indeed, this is true regardless of the size of the torus as the traveling group moves in 345 straight line until it reaches the landmark. After a turn (Fig. 5), the traveling group 346 visit a column and, after \mathcal{R} rounds, the robots reach the same initial configuration, 347 translated by (-1, -1). Since, in finite number of rounds, the robots have explored 348 the row they started on (*i.e.*, the row with index 0, shown in gray in the figures) and 349 reached a configuration that is the (-1, -1)-translation of the initial configuration, by 350 Theorem 3, A_1 solves the PTE problem in a torus of size $C \times R$, with $C, R \ge 4$. 351

352 6.2. The case without chirality

³⁵³ We present an algorithm, denoted by A_2 , which assumes a visibility range one and ³⁵⁴ uses three robots and three colors. By Theorem 1, A_2 is optimal w.r.t. the number ³⁵⁵ of robots. Animations are made available online [8] to help the reader visualize the ³⁵⁶ algorithm.

Initially, robots are co-linear with, respectively, color F, F, B^3 . The row of the torus on which the three robots are co-located initially is considered as a column, as in the first configuration in Figure 10. Let $\ell_1, \ell_2, \ell_3, \ldots, \ell_R$ be the sequence of consecutive rows in the initial configuration such that R is the number of rows, ℓ_1 is the row which hosts the robot with color F having a unique adjacent node and ℓ_{R-1} (resp. ℓ_R) is the row on which the robot with color B (resp. the second robot with color F) is located.

The idea of A_2 is to explore the torus row by row from ℓ_1 to ℓ_n infinitely often. This is achieved by repeating infinitely often two consecutive phases: *row-change* and *row-exploration* described below:

³recall that any reachable configuration can be an initial configuration

1. Phase *row-change*. This phase starts when robots are co-linear on a column with respectively *F*, *F*, *B* (as in the initial configuration). The three robots execute the rules shown in Figure 8. That is, after one round, two robots are located in the same row. The row-exploration phase is then started.

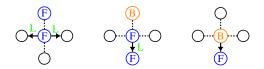


Figure 8: Rules for switching rows.

2. Phase *row-exploration*. This phase follows Phase row-change. The two robots on the same row simply explore all the nodes of the row by executing the rules of Figure 9 while the third robot, referred to as a landmark, remains idle. When the robot with color L meets the landmark, it moves to the next row followed by the robot with color F. Phase row-change is then initiated.

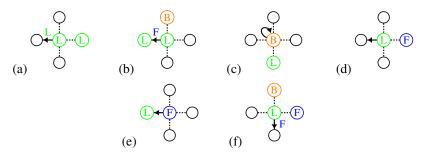


Figure 9: Rules for exploring a row.

Figure 10 presents the sequence of configurations during both the row-change and row-exploration phases.

Theorem 5. A_2 solves the PTE problem with three robots and three colors.

Proof. Starting from an initial configuration, we saw that, after two rounds, the traveling group starts exploring a row (the row indexed 0, *i.e.*, where the bottom-most robot was located initially). After $\mathcal{R} - 2$ more rounds, the leader sees the landmark, and after one more round the configuration is the same as the initial configuration, but translated by vector (0, -1) (see Fig. 10). Since one row has been visited, by Theorem 3, \mathcal{A}_2 solves the PTE problem.

385 7. Visibility range two

367

368

369

370

371

372

373

374

375

386 7.1. The case with chirality

We present an algorithm, denoted by A_3 , which assumes a visibility range two and uses four oblivious robots. A_3 is optimal w.r.t. the number of colors. By Theorem 2,

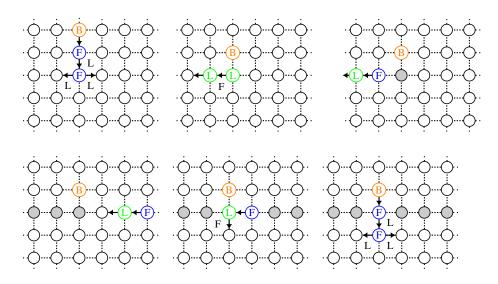


Figure 10: A_2 : Sequence of configurations when moving along a row, reaching the same configuration than the initial one, but translated. The gray nodes show the visited nodes of the row with index 0, the row of the initial bottom-most robot.

 \mathcal{A}_3 is optimal w.r.t. the number of robots, for oblivious robots. Animations are made available online [8] to help the reader visualize the algorithm.

The idea of the algorithm is again to make the robots explore the torus row by row in a given direction. This is achieved as follows: three robots, referred to as the traveling group, move to explore three adjacent rows at the same time, and one robot is left behind to be used as their landmark. When the traveling group reaches the landmark, all four robots perform a three rounds sequence to move to the next rows to be explored.

Initially, the robots are placed in the configuration shown in Figure 11. The three robots on the right form a > shape and are the traveling group. That is, two robots are located on the same column separated by one empty node. The goal of the traveling group is to explore the whole row by executing the rules defined in Figure 12.

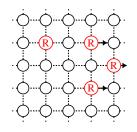


Figure 11: Initial configuration of Algorithm \mathcal{A}_3

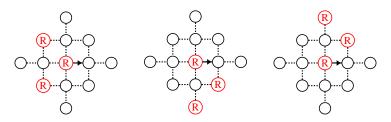


Figure 12: Rules for three robots moving straight.

The landmark is left behind so that the traveling group knows when they are done exploring the current rows and they have to move to the next one. Note that the landmark is on the same row as the topmost robot. When that robot is one node away from the landmark it goes down. The same is done by the landmark. The bottom robot keeps going right because it does not see the landmark, and the center robot stays idle. The rules executed by the robots are presented in Figure 13. After one round, the robots form a T-shape.

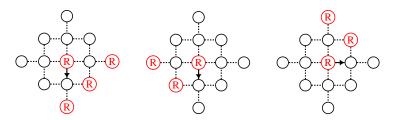


Figure 13: Rules executed when robots initiate rows change, the last two are the same rules are previously, but are shown here with another orientation to help the reader.

From the T-shape, the robots move to create a reverse L shape *i.e.*, the two robots in the center of the T-shape move down while the robot on the right goes left. Figure 14 presents the rules executed during this process.

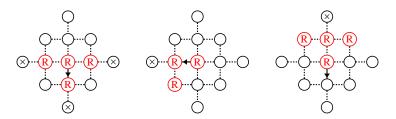


Figure 14: Rules for the creation of the reverse L shape.

Within the reverse L shape, three robots are co-linear (the ones located on the long
side). Among these robots, the one in the middle moves to the right to recreate the >
shape while all the other robots remain idle. Refer to the rule presented Figure 15. That
is, after three rounds the robots change rows and the > shape is built again.

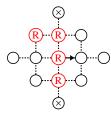


Figure 15: Rule for restoring the > shape.

⁴¹⁵ Now the three robots on the right form the new traveling group. The robots repeat
⁴¹⁶ the same behavior and hence start moving right until they reach the landmark once
⁴¹⁷ more. There are two more rules to tell the topmost robot in the traveling group to keep
⁴¹⁸ following the group even if it sees the landmark at the back. These rules are presented
⁴¹⁹ in Figure 16.

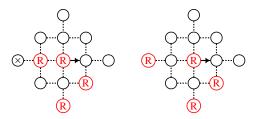


Figure 16: Rules for the topmost robot to keep traveling with the group.

It is important to note that the landmark changes its position to two nodes to the
right and one node down. The fact that it moves down makes the robots always explore
a new row. Figure 17 presents the sequence of configuration during this process.

⁴²³ **Theorem 6.** A_3 solves the PTE problem with four oblivious robots.

Proof. Starting from an initial configuration, the traveling group moves right until it reaches the landmark. Hence, regardless of the size of the torus, after $\mathcal{R} - 4$ rounds, the traveling group reaches the landmark, after visiting one row (the row with index 0, shown in gray in the figure, assuming the bottom-most robot is initially located on the row with index 0). After four more rounds (see Figure 17), the obtained configuration is the same as the initial configuration, but translated by a vector (-2, -1). By Theorem 3, the algorithm solves the PTE problem.

431 7.2. *The case without chirality*

We present an algorithm, denoted by A_4 , which assumes a visibility range two and uses five oblivious robots. Animations are made available online [8] to help the reader visualize the algorithm.

The idea of the algorithm is to make the robots alternate between exploring rows and then columns in such a way that they explore infinitely often all the nodes of the

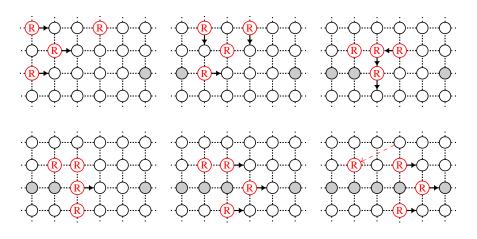


Figure 17: A_3 : Sequence of configurations when changing rows. The gray nodes show the visited nodes of the row with index 0, the row of the initial bottom-most robot (the first gray node is where the bottom-most robot was located initially). The red dashed arrow highlights the movement of the landmark.

torus. After visiting three consecutive columns and three consecutive rows, the config uration is translated diagonally. By doing so infinitely often, perpetual exploration is
 performed.

For this purpose, robots are divided into two teams throughout the execution of A_4 : *the explorers* and *the landmark*. The explorer team consists of four robots placed in a perfect T shape and are in charge of the exploration while the landmark is just a single robot used to guide the explorers so that they can keep track of the exploring direction. Note that during the execution of A_4 , some robots may change their respective role.

Initially, robots are placed so that the explorers are ready to explore three columns⁴. 445 More precisely, four robots form a T shape, and the landmark is located diagonally 446 above (refer to Figure 18). The explorer team executes the rules presented in Figure 19 447 in order to move in a straight line. Initially, they visit the three columns simultaneously 448 and reach the landmark from above. When reaching the landmark, they perform a right 449 turn (from their perspective *i.e.*, they were going down and are now heading left), using 450 the additional rule presented in Figure 20. The corresponding sequence of configura-451 tions is shown in the first 5 configurations of Figure 21. After the turn, the isolated 452 robot in the reached configuration is the landmark while the four other robots are in the 453 explorer team. 454

The explorers now move in a straight line and visit the three rows simultaneously. After that; they reach the landmark again but this time the landmark is on the other side so the same sequence as before is performed but in a mirrored way *i.e.*, they perform a left turn (again from their perspective, from going left to going down). The sequence of configurations during this process is presented in the last 5 configurations of Figure 21, which is the same as the first right turn but in a mirrored way. After visiting these three

⁴Again, we recall that every reachable configuration can be initial.

 $_{461}$ rows (gray nodes in the figures), the configuration is similar to the initial configuration

⁴⁶² but translated diagonally (3 nodes to the East and 3 nodes to the North). By repeating

the same process the robots will explore infinitely often all the nodes of the torus.

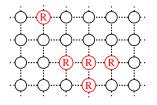


Figure 18: Instance of an initial configuration of Algorithm \mathcal{A}_4

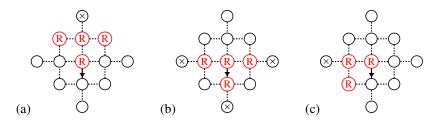


Figure 19: Rules to move in a straight line when forming a T shape.

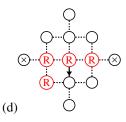


Figure 20: Rules for performing a U-turn.

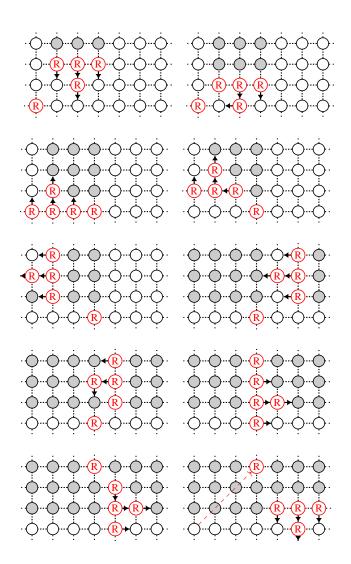


Figure 21: A_4 : Sequence of configurations, after visiting three columns, the robots make a turn, visit three consecutive rows (shown in gray), make a turn, and reach the same configuration as the initial one but translated by a vector (3, 3). The red dashed arrow highlights the movement of the landmark

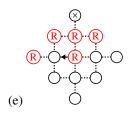


Figure 22: Rules for performing a U-turn.

⁴⁶⁴ **Theorem 7.** A_4 solves the PTE problem with five oblivious robots.

Proof. Assuming initially the bottom-most robot is on the row with index 0, then the 465 landmark is on the row with index 3 (see the initial configuration in Figure 18). After 466 $\mathcal{R}-2$ rounds (while visiting three columns), the traveling group reaches the landmark. 467 From there, they perform a turn and start exploring three consecutive rows located 468 above the landmark (see the first 5 configurations in Figure 21), having index 4, 5, and 469 6. After $\mathcal{C} + 1$ more rounds, the robots reach again the landmark and start performing 470 471 another turn (see the last 5 configurations of Figure 21). After three more rounds, the configuration is the same as the initial configuration, but translated by a vector (3, 3). 472 Since they have visited three consecutive rows with index 4, 5, and 6, by Theorem 3, 473 \mathcal{A}_4 solves the PTE problem. 474

475 8. Conclusion

We presented two optimal solutions for the PTE problem with respect to both the number of robots and the number of colors when robots share a common chirality and have visibility one and two respectively. Indeed, we have shown that three robots endowed with two colors are necessary and sufficient to solve the problem when robots have visibility one and four oblivious robots are necessary and sufficient to solve the problem when robots have visibility two.

We also addressed the case in which robots are completely disoriented *i.e.*, robots do not share a common chirality. We proposed two algorithms to solve the PTE problem one which is optimal with respect to the number of robots in the case of visibility range one and another one for the case in which robots have visibility range two.

A direct extension to this work would be to show the optimality of the proposed solutions when robots are disoriented. Indeed, we conjuncture that three colors are necessary when robots have a visibility range one and that five robots are necessary with oblivious robots when the visibility range is two.

Another interesting extension would be to consider (C, \mathcal{R}) -tori such that $C, \mathcal{R} < n\Phi + 1$. Ad-hoc solutions might be needed in this case as robots might observe the same robots on different sides of the torus.

Finally, it would be interesting to see how the proposed solutions could be adapted to solve the terminating exploration problem.

495 **References**

Lélia Blin, Alessia Milani, Maria Potop-Butucaru, and Sébastien Tixeuil. Exclusive perpetual ring exploration without chirality. In Nancy A. Lynch and Alexander A. Shvartsman, editors, *Distributed Computing, 24th International Sympo-*

sium, DISC 2010, Cambridge, MA, USA, September 13-15, 2010. Proceedings,

volume 6343 of *Lecture Notes in Computer Science*, pages 312–327, Boston,
 Massachusetts, USA, September 2010. Springer.

François Bonnet, Alessia Milani, Maria Potop-Butucaru, and Sébastien Tixeuil.
 Asynchronous exclusive perpetual grid exploration without sense of direction.

In Antonio Fernández Anta, editor, *Proceedings of International Conference on Principles of Distributed Systems (OPODIS 2011)*, number 7109 in Lecture
 Notes in Computer Science (LNCS), pages 251–265, Toulouse, France, December 2011. Springer Berlin / Heidelberg.

[3] Quentin Bramas, Stéphane Devismes, Anaïs Durand Pascal Lafourcade, and
 Anissa Lamani. Beedroids: How luminous autonomous swam of uavs can save
 the world? In *11th International Conference on Fun with Algorithms (FUN* 2022), LIPIcs, pages 7:1–7:21, 2022.

[4] Quentin Bramas, Stéphane Devismes, and Pascal Lafourcade. Finding Water
 on Poleless using Melomaniac Myopic Chameleon Robots. In *FUN 2020, 10th International Conference on Fun with Algorithms*, pages 6:1–6:19, Favignana,
 Sicily, Italy, September 28-30 2020. LiPICs.

[5] Quentin Bramas, Stéphane Devismes, and Pascal Lafourcade. Infinite grid explo ration by disoriented robots. In *International Conference on Networked Systems*,
 pages 129–145. Springer, 2020.

[6] Quentin Bramas, Stéphane Devismes, and Pascal Lafourcade. Optimal Exclusive
 Perpetual Grid Exploration by Luminous Myopic Opaque Robots with Common
 Chirality. In *ICDCN'21: International Conference on Distributed Computing and Networking, Virtual Event*, pages 76–85, Nara, Japan, 5-8 January 2021. ACM.

[7] Omar Darwich, Ahmet-Sefa Ulucan, Quentin Bramas, Anissa Lamani, Anaïs Durand, and Pascal Lafourcade. Perpetual torus exploration by myopic luminous
 robots. In Stéphane Devismes, Franck Petit, Karine Altisen, Giuseppe Antonio Di
 Luna, and Antonio Fernández Anta, editors, *Stabilization, Safety, and Security of Distributed Systems - 24th International Symposium, SSS 2022, Clermont- Ferrand, France, November 15-17, 2022, Proceedings*, volume 13751 of *Lecture Notes in Computer Science*, pages 164–177. Springer, 2022.

- [8] Omar Darwich, Ahmet-Sefa Ulucan, Quentin Bramas, Anissa Lamani, Anaïs
 Durand, and Pascal Lafourcade. Perpetual Torus Exploration by Myopic Luminous Robots: The Animations, April 2022. https://doi.org/10.5281/
 zenodo.6482690.
- [9] Ajoy Kumar Datta, Anissa Lamani, Lawrence L. Larmore, and Franck Petit. Ring
 exploration by oblivious agents with local vision. In *IEEE 33rd International Conference on Distributed Computing Systems, ICDCS 2013, 8-11 July, 2013, Philadelphia, Pennsylvania, USA*, pages 347–356. IEEE Computer Society, 2013.
- [10] Ajoy Kumar Datta, Anissa Lamani, Lawrence L. Larmore, and Franck Petit. En abling ring exploration with myopic oblivious robots. In 2015 IEEE International
 Parallel and Distributed Processing Symposium Workshop, IPDPS 2015, pages
 490–499, Hyderabad, India, May 25-29, 2015 2015. IEEE Computer Society.
- 542 [11] Stéphane Devismes, Anissa Lamani, Franck Petit, Pascal Raymond, and
 543 Sébastien Tixeuil. Terminating exploration of a grid by an optimal number of
 544 asynchronous oblivious robots. *Comput. J.*, 64(1):132–154, 2021.

- [12] Stéphane Devismes, Anissa Lamani, Franck Petit, and Sébastien Tixeuil. Optimal
 torus exploration by oblivious robots. *Computing*, 101(9):1241–1264, 2019.
- [13] Stéphane Devismes, Franck Petit, and Sébastien Tixeuil. Optimal probabilistic
 ring exploration by semi-synchronous oblivious robots. *Theoretical Computer Science (TCS)*, 498:10–27, 2013.
- [14] Paola Flocchini, David Ilcinkas, Andrzej Pelc, and Nicola Santoro. Remembering
 without memory: Tree exploration by asynchronous oblivious robots. *Theor. Comput. Sci.*, 411(14-15):1583–1598, 2010.
- [15] Paola Flocchini, David Ilcinkas, Andrzej Pelc, and Nicola Santoro. How many
 oblivious robots can explore a line. *Inf. Process. Lett.*, 111(20):1027–1031, 2011.
- [16] Paola Flocchini, David Ilcinkas, Andrzej Pelc, and Nicola Santoro. Computing
 without communicating: Ring exploration by asynchronous oblivious robots. *Algorithmica*, 65(3):562–583, 2013.
- Fukuhito Ooshita and Sébastien Tixeuil. Ring exploration with myopic luminous
 robots. In Taisuke Izumi and Petr Kuznetsov, editors, *Stabilization, Safety, and Security of Distributed Systems 20th International Symposium, SSS 2018*, vol ume 11201 of *Lecture Notes in Computer Science*, pages 301–316, Tokyo, Japan,
 November 4-7 2018. Springer.
- [18] Arthur Rauch, Quentin Bramas, Stéphane Devismes, Pascal Lafourcade, and
 Anissa Lamani. Optimal exclusive perpetual grid exploration by luminous my opic robots without common chirality. In *Networked Systems 9th International Conference, NETYS 2021, Virtual Event, May 19-21, 2021, Proceedings*, volume
- ⁵⁶⁷ 12754 of *Lecture Notes in Computer Science*, pages 95–110. Springer, 2021.