

The French version of the Gilles de la Tourette Syndrome Quality of Life Scale for adolescents (GTS-QOL-French-Ado): Adaptation and psychometric evaluation

Isabelle Jalenques, Candy Guiguet-Auclair, Diane Cyrille, Clement Debosque, Philippe Derost, Andreas Hartmann, Sophie Lauron, Clara Jameux, Urbain Tauveron-Jalenques, Fabien Rondepierre

▶ To cite this version:

Isabelle Jalenques, Candy Guiguet-Auclair, Diane Cyrille, Clement Debosque, Philippe Derost, et al.. The French version of the Gilles de la Tourette Syndrome Quality of Life Scale for adolescents (GTS-QOL-French-Ado): Adaptation and psychometric evaluation. PLoS ONE, 2022, 17 (11), pp.e0278383. 10.1371/journal.pone.0278383. hal-03885889

HAL Id: hal-03885889 https://uca.hal.science/hal-03885889

Submitted on 6 Dec 2022

HAL is a multi-disciplinary open access archive for the deposit and dissemination of scientific research documents, whether they are published or not. The documents may come from teaching and research institutions in France or abroad, or from public or private research centers. L'archive ouverte pluridisciplinaire **HAL**, est destinée au dépôt et à la diffusion de documents scientifiques de niveau recherche, publiés ou non, émanant des établissements d'enseignement et de recherche français ou étrangers, des laboratoires publics ou privés.



Distributed under a Creative Commons Attribution 4.0 International License



Citation: Jalenques I, Guiguet-Auclair C, Cyrille D, Debosque C, Derost P, Hartmann A, et al. (2022) The French version of the Gilles de la Tourette Syndrome Quality of Life Scale for adolescents (GTS-QOL-French-Ado): Adaptation and psychometric evaluation. PLoS ONE 17(11): e0278383. https://doi.org/10.1371/journal. pone.0278383

Editor: Charlotte Beaudart, University of Liege: Universite de Liege, BELGIUM

Received: February 10, 2022

Accepted: November 15, 2022

Published: November 30, 2022

Peer Review History: PLOS recognizes the benefits of transparency in the peer review process; therefore, we enable the publication of all of the content of peer review and author responses alongside final, published articles. The editorial history of this article is available here: https://doi.org/10.1371/journal.pone.0278383

Copyright: © 2022 Jalenques et al. This is an open access article distributed under the terms of the Creative Commons Attribution License, which permits unrestricted use, distribution, and reproduction in any medium, provided the original author and source are credited.

Data Availability Statement: All data are available at Mendeley (doi: 10.17632/535ctxxsn5.1).

RESEARCH ARTICLE

The French version of the Gilles de la Tourette Syndrome Quality of Life Scale for adolescents (GTS-QOL-French-Ado): Adaptation and psychometric evaluation

Isabelle Jalenques^{1*}, Candy Guiguet-Auclair², Diane Cyrille³, Clement Debosque³, Philippe Derost⁴, Andreas Hartmann⁵, Sophie Lauron³, Clara Jameux³, Urbain Tauveron—Jalenques³, Fabien Rondepierre¹, for The Syndrome de Gilles de La Tourette Study Group¹

 Service de Psychiatrie de l'Adulte A et Psychologie Médicale, Centre de Compétence Gilles de la Tourette, CNRS, Institut Pascal, CHU Clermont-Ferrand, Université Clermont Auvergne, Clermont-Ferrand, France,
CNRS, Institut Pascal, CHU Clermont-Ferrand, Université Clermont Auvergne, Clermont-Ferrand, France,
Service de Psychiatrie de l'Adulte A et Psychologie Médicale, CNRS, Institut Pascal, CHU Clermont-Ferrand, Université Clermont Auvergne, Clermont-Ferrand, France,
Guine de Psychiatrie de l'Adulte A et Psychologie Médicale, CNRS, Institut Pascal, CHU Clermont-Ferrand, Université Clermont Auvergne, Clermont-Ferrand, France,
Service de Neurologie, CHU Clermont-Ferrand, Université Clermont Auvergne, Clermont-Ferrand, France,
Service de Neurologie, CHU Clermont-Ferrand, Université Clermont Auvergne, Clermont-Ferrand, France,
Service de Neurologie, CHU Clermont-Ferrand, Université Clermont Auvergne, Clermont-Ferrand, France,
Service de Neurologie, CHU Clermont-Ferrand, Université Clermont Auvergne, Clermont-Ferrand, France,
Service de Neurologie, National Reference Center for Tourette Syndrome, Groupe Hospitalier Pitié-Salpêtrière, Paris, France

¶ Membership of The Syndrome de Gilles de La Tourette Study Group is provided in the Acknowledgments. * ijalenques@chu-clermontferrand.fr

Abstract

Introduction

The aim of this study was to create a new version of the French GTS-QOL adapted to adolescents with GTS aged 12–16 years (GTS-QOL-French-Ado) and to evaluate its psychometric properties.

Methods

We assessed the psychometric properties of the GTS-QOL-French-Ado in 84 adolescents (mean age 13.6 years, standard deviation 1.2) in terms of factor structure, internal consistency, reliability and convergent validity with the Child Depression Inventory (CDI), the Multidimensional Anxiety Scale for Children (MASC), the Motor tic, Obsessions and compulsions, Vocal tic Evaluation Survey (MOVES) and the French "Vécu et Santé Perçue de l'Adolescent" (VSP-A), a generic self-administered measure of health-related quality of life (HRQoL) in adolescents.

Results

Exploratory factor analysis of the GTS-QOL-French-Ado resulted in a 5-factor solution. The GTS-QOL-French-Ado demonstrated good acceptability with missing values per subscale ranging from 0% to 1.2%, good internal consistency for four of the five subscales with Cronbach's alpha ranging from 0.56 to 0.87 and good test–retest reliability with intraclass correlation coefficients ranging from 0.74 (95% CI: 0.52–0.86) to 0.82 (95% CI: 0.66–0.91).

Funding: IJ received a grant from the University Hospital of Clermont-Ferrand (AOI 2012) and the Association Française Syndrome Gilles de la Tourette (AO AFSGT 2015). The funders had no role in study design, data collection and analysis, decision to publish, or preparation of the manuscript.

Competing interests: The authors have declared that no competing interests exist.

Convergent validity was supported by correlations with CDI, MASC, MOVES, VSP-A and clinical variables.

Discussion

The GTS-QOL-French-Ado is the first disease-specific HRQoL tool for French-speaking adolescents with GTS aged 12–16 years, and shows good psychometric properties. Further psychometric testing on responsiveness to change would be of great interest.

Introduction

The Gilles de la Tourette syndrome (GTS) is a chronic neurodevelopmental disorder characterized by multiple motor and one or more vocal tics persisting for more than a year since the first tic onset, which occurs typically in childhood [1]. Two meta-analyses suggested GTS prevalence rates between 0.6 and 0.8% in children and adolescents [2, 3]. Several studies reported that persons with GTS have a poor health-related quality of life (HRQoL) across the lifespan that is, however, perceived differently by children, adolescents and adults [4]. The optimal assessment and treatment strategy for people with GTS must take into account the severity of the tics and comorbid disorders and their effects on daily functioning and HRQoL [5]. The first relevant studies, irrespective of age group, used various generic HRQoL scales [6–10]. However, disease-specific HRQoL instruments are more sensitive to disease experiences [11]. Thus, the Gilles de la Tourette Syndrome-Quality of Life Scale (GTS-QOL), a self-rated disease-specific questionnaire for adults with GTS was developed and validated in English [12]. The use of the GTS-QOL is advocated in the European Clinical Guidelines for Tourette Syndrome and Other Tic Disorders [13]. Our team had validated a French version of the GTS-QOL for adults [14] that we decided to adapt for French speaking adolescents. Indeed, to our knowledge, there has been only one study in France that has assessed the HRQoL of adolescents with GTS, using the generic HRQoL instrument "Vécu et Santé Perçue de l'Adolescent" (VSP-A) [15]. Nevertheless, the early diagnosis of GTS, the stages of life and development specific to adolescence, necessitate a scale suited specifically to adolescents, especially since studies have highlighted differences in HRQoL domains across different age groups of patients with GTS [4, 16].

So, the aim of this study was to adapt, validate the GTS-QOL, and assess its psychometric properties in adolescents with GTS aged between 12 and 16 years and residing in France. The perception and definition of HRQoL may vary from one population to another or by generation, and so there was no guarantee that the French version of the GTS-QOL for adolescents faithfully reflected the subscales of the questionnaire for adults. We therefore decided to perform a full-scale psychometric assessment and to explore the factorial structure of the GTS-QOL for adolescents with an exploratory factor analysis of the items [17]. Associations between sociodemographic and clinical characteristics and HRQoL as evaluated by the French version of the GTS-QOL for adolescents (GTS-QOL-French-Ado) were also investigated.

Methods

The study was performed in two stages: adaptation of the French version of the GTS-QOL for adults [14] to adolescents (GTS-QOL-French-Ado), and assessment of the psychometric properties of the GTS-QOL-French-Ado.

Phase 1—adaptation of the French version of the adult GTS-QOL to adolescents

The original English language version of the GTS-QOL for adults [12] comprises 27 items relating to the previous 4 weeks that are rated on a 5-point Likert scale, from 0 (no problem) to 4 (extreme problem), grouped into four subscales: 'Psychological' (11 items), 'Physical and activities of daily living' (7 items), 'Obsessive-compulsive' (5 items), and 'Cognitive' (4 items). To calculate subscale scores the individual scores of the items making up the subscale are added up and then normalized to a 0–100 range, with higher scores corresponding to lower HRQoL. A visual analogue scale (VAS) ranging from 0 (representing extreme dissatisfaction with life) to 100 (extreme satisfaction) is also included in the questionnaire. This original version has good psychometric properties [12].

Our team translated in French and cross-culturally adapted the GTS-QOL in adults (GTS-QOL-French). The French version had satisfactory acceptability, internal consistency, convergent validity and reliability [14]. It was immediately adapted for adolescents aged between 12 and 16 years by three clinicians with experience in the management of adolescents with GTS who suggested how to simplify or rephrase items that they thought could be confusing for subjects in this age group. To check the French-speaking adolescents' understanding and interpretation of the items and instructions, the consensus French version was pre-tested on 11 adolescents with GTS. Their responses and comments were assessed and showed that content validity was good and all items were properly understood. This version was therefore adopted by the expert committee as the pre-final adaptation for adolescents (S1 File). We named this version the GTS-QOL-French-Ado. Finally, the psychometric properties of the GTS-QOL-French-Ado were examined in an independent sample of adolescents with GTS.

Phase 2-evaluation of the psychometric properties

Study design. The study was given approval by the French regional ethics committee "Comité d'Ethique des Centres d'Investigation Clinique de l'inter-région Rhône-Alpes-Auvergne-CE-CIC Grenoble" (n° IRB 0005921, 20 September 2012). All adolescents aged between 12 and 16 years old who accepted to participate and their parents received clear information on the aims and procedures of the study and gave written informed consent.

Participants were given a set of questionnaires during a routine consultation or received them by mail with a return envelope. To assess the test-retest reliability of the GTS-QOL--French-Ado, a subsample of participants (selected by simple random sampling using random number tables) were mailed the questionnaire a second time 15 days after the first assessment. Respondents who reported any degradation in their health status between test and retest were excluded from the reliability analysis [18].

The sample size of the study was determined on the basis of quality criteria established by COSMIN [18, 19] and Terwee et al. (2007) [20]. A sample size of more than 50 subjects is rated good by the COSMIN group for the internal consistency evaluation. A minimum number of 100 subjects or six times the number of items is recommended to ensure satisfactory factor analysis. A sample size of at least 50 subjects is recommended to guarantee acceptable assessment for reliability [20].

Participants. Participants were recruited from two French specialist centres [GTS Reference Centre (Paris), GTS Competence Centre (Clermont- Ferrand)] and the "Association Française Syndrome Gilles de la Tourette". They fulfilled DSM-IV-TR criteria for the diagnosis of GTS. Those who consented to participate and who had a postal address then received a set of questionnaires to self-complete.

Study variables and instruments. The French versions of the GST-QOL for adolescents, Child Depression Inventory (CDI) [21], Multidimensional Anxiety Scale for Children (MASC) [22], Motor tic, Obsessions and compulsions, Vocal tic Evaluation Survey (MOVES) [23] and "Vécu et Santé Perçue de l'Adolescent" questionnaire (VSP-A) [24] were selfadministered.

The CDI is a 27-item self-administered instrument that measures depression symptoms (including cognitive, affective, somatic and behavioural aspects) in children and adolescents aged 7–17 years [25]. Each item is scored 0 (symptom not present), 1 (symptom present and mild) or 2 (symptom present and marked), to obtain a total score ranging from 0 to 54.

The MASC is a self-report scale assessing anxiety symptoms in children and adolescents aged 8–19 years [26]. It comprises 39 items, scored on a 4-point Likert scale from 0 (symptom never applies) to 3 (symptom applies often) and grouped in four subscales: 'Physical Symptoms', 'Social Anxiety', 'Separation Anxiety' and 'Harm Avoidance'. A total score is obtained by adding up the scores for each item.

The MOVES is a self-report scale that measures the severity of tics and other manifestations observed in GTS [27]. It comprises 20 items divided into five subscales, 'Motor tics', 'Vocal tics', 'Obsessions', 'Compulsions' and 'Other associated symptoms' such as copro-, pali- and echophenomena. The score for each subscale is obtained by adding up the scores for the items listed in the subscale. A total score is calculated by adding up the scores of the five subscales, which range from 0 (no symptom) to 60 (the worst condition). For clinical scoring, the 'Motor tics' and 'Vocal tics' scores are combined to obtain a 'Tics' subscale score. The 'Obsessions' and 'Compulsions' scores are added together to form an 'Obsessive-compulsive' subscale score. The MOVES is suggested as a severity scale for tics and related sensory phenomena and recommended as a screening instrument by the Committee on Rating Scale Development of the International Parkinson's Disease and Movement Disorder Society [28].

The VSP-A is a generic self-report instrument assessing adolescents' HRQoL that comprises 39 items of which 34 are divided into 9 subscales: 'Vitality', 'Psychological well-being', 'Relationship with friends', 'Leisure activities', 'Relationship with parents', 'Physical well-being', 'Relationship with teachers', 'School performance' and 'Body image' [24]. Total subscale scores range from 0 to100, with higher scores indicating better HRQoL.

Sociodemographic data (age, gender, way of life, level of education, educational protective measures) and medical data (age at diagnosis and at onset of symptoms, location of tics, medical monitoring, treatment, comorbidities) were also collected. All data are available at Mendeley [29].

Statistical analysis. Statistical analyses were performed with SAS v9.4 software (SAS Institute) and conducted at a two-sided alpha = 0.05 significance level to test the null hypothesis of zero correlation between two variables.

Data completeness. Respondent acceptability was determined by the frequency of missing values in the questionnaire.

Factor analysis. Factor analysis using the principal axis extraction method and oblique oblimin rotation, which allows correlation of the factors, were performed to study the multidimensionality and distribution of the subscale items [30]. The Kaiser-Meyer-Olkin (KMO) statistic and Bartlett's test of sphericity were used to check the appropriateness of running the factor analysis. KMO values higher than 0.5 are acceptable [31]. Bartlett's test requires to yield significant results (p<0.05). Eigenvalues higher than 1 (Kaiser criterion), Cattell's scree plot [32] and interpretability of factors were used for factor retention. The solution that gave the most appropriate factor structure (item loadings greater than 0.32, no or few item cross loadings, i.e. no or few items with loadings at 0.32 or higher on two or more factors) was adopted [30].

Descriptive statistics and score distributions. Mean, standard deviation, median, range and coefficient of skewness were used. The floor and ceiling effects were used to study variability in the GTS-QOL-French-Ado scores for each subscale. The effects were considered to occur if more than 15% of the participants obtained the lowest or highest possible score [33].

Internal consistency. The internal consistency of each subscale was assessed by Cronbach's α [34] and McDonalds' omega coefficients [35]. The minimum required for these coefficients was 0.70, according to the standard used for group comparisons [36, 37].

Item-total correlations. Item-total consistency was used to assess the extent of the linear relationship between an item and its subscale, corrected for overlap (the item to be correlated with the scale was omitted from the scale total) [38]. A minimum correlation coefficient of 0.40 was considered to be indicative of good item-total consistency [39].

Inter-subscale correlations. Spearman's coefficients were used to evaluate inter-subscale correlations. Correlations were considered to be very small for coefficients lower than 0.30, small for coefficients between 0.30 and 0.50, moderate from 0.50 to 0.70 and strong if higher than 0.70 [40].

Reliability. The test-retest method was used to assess stability over time. Reliability of the subscales was estimated by intraclass correlation coefficient (ICC, absolute agreement, two-way mixed effect model with single measurement) [41]. Coefficients higher than 0.70 were considered to be satisfactory [20].

Convergent validity. The relationships between GTS-QOL-French-Ado subscale scores and those of (1) CDI, (2) MASC, (3) MOVES and (4) VSP-A were studied by calculating Spearman ρ correlation coefficients. Positive correlations were expected between CDI, MASC, MOVES subscale scores and those of the GTS-QOL-French-Ado because low scores indicated good conditions in all four questionnaires. Negative correlations were expected between GTQ-QOL-French-Ado and VSP-A subscale scores since low scores indicated good conditions for the GST-QOL-French-Ado but bad conditions for the VSP-A. Correlations were considered very small for coefficients lower than 0.30, small for coefficients between 0.30 and 0.50, moderate from 0.50 to 0.70 and strong if higher than 0.70 [40].

Associations between sociodemographic and clinical characteristics and HRQoL. The GTS-QOL-French-Ado subscale scores were compared according to age, gender, disease duration, vocal tics, number of treatments for GTS, medical monitoring and comorbidities. Effect sizes (ES) were calculated by Hedges' g (a variation of Cohen's d ES that corrects for bias due to small sample sizes) and its 95% confidence interval [42]. Absolute values of 0.20 or more commonly indicated a small ES, 0.50 or more, moderate ES, and 0.80 or more, large ES [43]. For all subscales of GTS-QOL-French-Ado, a high positive ES indicated a significant negative impact on HRQoL.

Results

Participants

Of the 123 questionnaires sent to those who had agreed to participate in the study, 84 (68.3%) were returned. The sociodemographic and clinical characteristics of the participants are given in Table 1. They were predominantly male (80.5%) with a mean age of 13.6 years (SD 1.2) and a median age of 13.5 years (interquartile range 12.4–14.5). In 80.7% of cases (n = 67) they lived with both parents, in 15.7% (n = 13) with one of the parents, in 2.4% (n = 2) with another family member, and in one case (1.2%) in an institution. First symptoms began 7.5 years (SD 2.7) before the study and diagnosis of GTS had been made on average 3.8 years before (SD 2.5). Most declared they had had tics in the last month (95.2%), current medical monitoring

	n = 84
Age (years), mean (SD)	13.6 (1.2)
Male, <i>n</i> (%)	66 (80.5)
Level of education, <i>n</i> (%)	
Primary school	1 (1.2)
Secondary school	71 (85.5)
High school	11 (13.3)
Educational protective measures, n (%)	11 (13.3)
Age at diagnosis of GTS (years), mean (SD)	9.8 (2.5)
Age at the first symptoms (years), mean (SD)	6.1 (2.4)
Tics as first symptoms, <i>n</i> (%)	68 (82.9)
Location of first tics ^a , <i>n</i> (%)	
Face	54 (65.1)
Neck	19 (22.9)
Trunk	4 (4.8)
Shoulder	16 (19.3)
Upper limbs	18 (21.7)
Lower limbs	7 (8.4)
Vocal tics	51 (61.4)
Others	7 (8.4)
Tics in the last month, <i>n</i> (%)	79 (95.2)
Current motor tics, <i>n</i> (%)	75 (90.4)
Current vocal tics, <i>n</i> (%)	66 (79.5)
Frequency of current tics, <i>n</i> (%)	
Several per minute	22 (27.8)
Several per hour	14 (17.7)
Several per day	11 (13.9)
Very variable	32 (40.5)
Medical monitoring for GTS ^a , <i>n</i> (%)	79 (94.0)
General practitioner	21 (25.3)
Paediatrician	2 (2.4)
Neurologist	62 (74.7)
Psychiatrist or child psychiatrist	33 (39.8)
Psychologist	30 (36.1)
Multidisciplinary consultation ^b	34 (41.0)
Other monitoring ^a , <i>n</i> (%)	14 (16.9)
Psychomotor therapist	6 (7.1)
Physiotherapist	3 (3.6)
Speech and language therapist	3 (3.6)
Occupational therapist	1 (1.2)
Psychotherapy for psychological suffering	27 (34.6)
Treatment reported for tics ^a , n (%)	63 (75.0)
Neuroleptics/Antipsychotics ^c	61 (72.6)
First generation	4 (4.8)
Second generation	50 (59.5)
First and second generation	7 (8.3)
Others	10 (11.9)
Clonidine	3 (3.6)

Table 1. Sociodemographic and clinical characteristics of the participants	Table 1.	. Sociodemogr	aphic and	clinical	characteristics	of the	participants
--	----------	---------------	-----------	----------	-----------------	--------	--------------

(Continued)

Table 1. (Continued)

	n = 84	
Antiepileptics	6 (7.1)	
Baclofen	1 (1.2)	
Naltrexone	1 (1.2)	
Other treatment reported ^a , <i>n</i> (%)	28 (33.3)	
Attention-deficit/hyperactivity disorders	13 (15.5)	
Antidepressants	12 (14.3)	
Anxiolytics	5 (6.0)	
Sleep disorders	1 (1.2)	
Morphine sulfate	1 (1.2)	
Comorbidities ^c , <i>n</i> (%)	35 (42.2)	
Mental and behavioural disorders ^a , <i>n</i> (%)	32 (38.6)	

^a An adolescent could have a different location for first tics, different medical monitoring, different treatment and different mental or behavioural disorders.

^b Neurologist and psychiatrist (n = 11), neurologist and psychologist (n = 13), neurologist and psychiatrist and psychologist (n = 10).

https://doi.org/10.1371/journal.pone.0278383.t001

(94.0%) and current treatment for GTS (82.1%). Mental and behavioural disorders were the most common comorbidities, in particular attention-deficit/hyperactivity disorders (n = 19, 22.6%), anxiety/depressive disorders (n = 12, 14.3%) and specific developmental disorders of scholastic skills (n = 5, 6.0%).

Depression, anxiety, severity of tics and other symptoms, and HRQoL based on responses to CDI, MASC, MOVES and VSP-A questionnaires, respectively, are given in Table 2.

Data completeness

The proportion of missing values per item was low and ranged from 0% to 2.4%. However, 41 participants (49.4%) declared they received help (reading or writing) to fill in the questionnaire from their mother (92.7%), father (4.9%) or both (2.4%).

Factor analysis

KMO measure of sampling adequacy was 0.795 and the significance value of Bartlett's test of sphericity was <0.0001 ($\chi^2 = 1038.4$), indicating that the data were suitable for factor analysis. Factor analysis (oblimin rotation) of the 27 items of the GTS-QOL-French-Ado identified five interpretable factors with eigenvalues higher than one (S1 Fig), which accounted for 59.0% of the total variance (Fig 1). The five subscales identified were designated: 'Psychological' (9 items), 'Social' (6 items), 'Echo-coprophenomena/Obsessive-compulsive' (5 items), 'Cognitive' (4 items) and 'Physical' (3 items). All items loaded higher than 0.32 on their subscale. Five items loaded at 0.32 or higher on two factors: item 9 on factors 1 and 5 (0.40 and 0.39, respectively); items 15 and 16 loaded on factors 3 and 4 (0.66 and 0.34, respectively); and item 11 on factors 4 and 5 (0.32 and 0.39, respectively) (S1 Table). After assessment of internal consistency and item-total correlations and taking into account the clinical relevance of the factor structure, all but item 11 were conserved in the subscale where they loaded highest. Item 11 was kept in factor 4 to increase the clinical relevance and internal consistence.

	Mean (SD)	Range possible
CDI total score ^a	13.0 (7.6)	0-54
MASC scores ^a		
Physical symptoms	10.7 (5.5)	0-27
Social anxiety	15.0 (7.2)	0-30
Separation anxiety	9.3 (6.8)	0-33
Harm avoidance	15.5 (4.7)	0-27
Total	50.7 (20.5)	0-117
MOVES scores ^a		
Motor tics	6.2 (3.2)	0-12
Vocal tics	3.8 (2.7)	0-12
Tics	10.1 (4.8)	0-24
Obsessions	3.1 (3.1)	0-12
Compulsions	4.4 (2.8)	0-12
Obsessive-compulsive	7.5 (5.3)	0-24
Other associated symptoms	1.9 (2.2)	0-12
Total	19.6 (10.8)	0-60
VSP-A scores ^b		
Vitality	59.9 (23.0)	0-100
Psychological well-being	56.4 (25.4)	0-100
Relationship with friends	55.7 (25.5)	0-100
Leisure activities	45.0 (25.3)	0-100
Relationship with parents	67.4 (21.6)	0-100
Physical well-being	60.6 (22.6)	0-100
Relationship with teachers	65.7 (26.0)	0-100
School performance	58.6 (28.2)	0-100
Body image	66.1 (35.4)	0-100

Table 2. Depression (CDI instrument), anxiety (MASC instrument), severity of tics (MOVES instrument) and health-related quality of life assessed by a generic instrument (VSP-A).

^a Worse conditions indicated by higher scores.

^b Worse conditions indicated by lower scores.

https://doi.org/10.1371/journal.pone.0278383.t002

Descriptive statistics, score distribution, floor and ceiling effects

Table 3 shows the descriptive statistics and score distributions for the GTS-QOL-French-Ado subscales. No floor or ceiling effects were found. Lower scores, indicative of better HRQoL, were observed for the 'Social' and 'Echo-coprophenomena/Obsessive-compulsive' subscales. Coefficients of skewness were the highest for these subscales, with a positive distribution towards good health. Higher scores, corresponding to lower HRQoL, were found for the 'Psychological' and 'Cognitive' subscales.

Internal consistency

The GTS-QOL-French-Ado subscales showed good internal consistency, except for the 'Physical' subscale (Table 4). Cronbach's α and McDonalds' omega coefficients were similar for the 'Psychological' and 'Social' subscales with values of 0.87 and 0.86 respectively for these subscales. Cronbach's α and McDonalds' omega coefficients were equal to 0.81 and 0.80 respectively for the 'Echo-coprophenomena/Obsessive-compulsive' subscale. The 'Cognitive' and 'Physical' subscales did not obtain the minimum required coefficients of 0.70. Nevertheless,

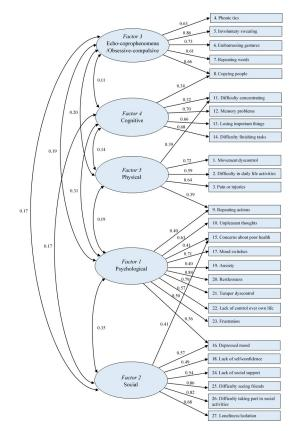


Fig 1. Path diagram of the factorial structure of the GTS-QOL-French-Ado from the exploratory factor analysis. Factor latent variables are represented by ellipses. Measured variables (items of the GTS-QOL-French-Ado) are represented by rectangles. The curved double-headed links represent the correlations among factors. The directed links from factors to items represent the factor loadings estimates. The path diagram displays only the links that have loadings equal or greater than 0.32.

https://doi.org/10.1371/journal.pone.0278383.g001

the 'Cognitive' subscale had very close coefficients, with a Cronbach's α of 0.68 and a McDonalds' omega of 0.69. The 'Physical' subscale obtained a Cronbach's α of 0.56 and a McDonalds' omega of 0.57.

Item-total correlations

Almost all corrected item-total correlations were higher than the required value of 0.40, and ranged from 0.31 to 0.74, which is indicative of good item-total consistency (<u>S2 Table</u>). They were lower for item 9 of the 'Psychological' subscale (value of 0.35), for item 13 of the

GTS-QOL-French-Ado subscales	Missing values (%)	Mean (SD)	Range	Median	Coefficient of skewness	Floor effect (%)	Ceiling effect (%)
Psychological	0	40.9 (25.9)	0-100	38.9	0.4	3.6	0
Social	1.2	31.5 (28.2)	0-100	25.0	1.1	7.2	3.6
Echo-coprophenomena/Obsessive-compulsive	1.2	25.5 (25.5)	0-100	15.0	1.4	10.8	2.4
Cognitive	0	40.5 (23.7)	0-100	37.5	0.4	2.4	1.2
Physical	0	34.8 (23.9)	0-100	33.3	0.4	10.7	1.2

Table 3. Descriptive statistics and score distributions of the GTS-QOL-French-Ado subscales.

Higher scores indicate worse health-related quality of life.

https://doi.org/10.1371/journal.pone.0278383.t003

GTS-QOL-French-Ado subscales	Psychological	Social	Echo-coprophenomena / Obsessive-compulsive	Cognitive	Physical	ICC (95% CI)
Psychological	0.87					0.78 (0.58-0.89)
Social	0.66 **	0.86				0.74 (0.52-0.86)
Echo-coprophenomena / Obsessive-compulsive	0.43 **	0.38 **	0.81			0.80 (0.63–0.90)
Cognitive	0.56 **	0.58 **	0.31 *	0.68		0.82 (0.66-0.91)
Physical	0.34 *	0.43 **	0.47 **	0.34 *	0.56	0.79 (0.61-0.89)

Table 4. Internal consistency, inter-subscale correlations and test-retest reliability for the GTS-QOL-French-Ado subscales.

Cronbach's $\boldsymbol{\alpha}$ are reported on the diagonal and in bold text.

Inter-scale correlations are Spearman's coefficients. Correlations significantly different from zero:

* p<0.01 and

** p<0.001.

ICC (95% CI): intraclass correlation coefficient (95% confidence interval).

https://doi.org/10.1371/journal.pone.0278383.t004

'Cognitive' subscale (value of 0.39), and items 2 and 3 of the 'Physical' subscale (values of 0.31 and 0.39 respectively) with values however close to that of 0.40.

In addition, all but 4 items correlated higher with their parent subscale (corrected for overlap) than with the other subscales (S2 Table). For item 19 (anxiety), the item-total correlation with its subscale was 0.54 and the correlation with the 'Social' subscale was 0.58. For item 11 (difficulty concentrating), the item-total correlation with its subscale was 0.42 and correlations with 'Psychological' and 'Social' subscales were 0.49 and 0.46, respectively. For item 14 (difficulty finishing tasks), the item-total correlation with its subscale was 0.48 and the correlation with the 'Social' subscale was 0.50. For item 2 (difficulty in daily life activities), the item-total correlation with its subscale was 0.31 and correlations with 'Social', 'Echo-coprophenomena/ Obsessive-compulsive' and 'Cognitive' subscales were 0.39, 0.41 and 0.32, respectively.

Inter-subscale correlations

Correlations between all GTS-QOL-French-Ado subscales were positive and all significant, ranging from 0.31 to 0.66 (Table 4). The 'Psychological' subscale had moderate correlations with 'Social' and 'Cognitive' subscales (r = 0.66 and 0.56, respectively) and small correlations with the other subscales (r = 0.43 and 0.34 with 'Echo-coprophenomena/Obsessive-compulsive' and 'Physical' subscales, respectively). The 'Social' subscale had small correlations with 'Echo-coprophenomena/Obsessive-compulsive' and 'Physical' subscales (r = 0.38 and 0.43, respectively) and a moderate correlation with the 'Cognitive' subscale (r = 0.58). The 'Echo-coprophenomena/Obsessive-compulsive' subscale had small correlations with 'Cognitive' and 'Physical' subscales (r = 0.31 and 0.47, respectively). The correlation between 'Cognitive' and 'Physical' subscales was small (r = 0.34).

Reliability

For the reliability assessment, a subsample of respondents was first invited to complete a second time the GTS-QOL-French-Ado questionnaire. The response rate was very low and, in consequence, all adolescents subsequently included were invited to complete a second time the questionnaire. Thus, the retest was sent to 46 participants. Of the 36 (78.3%) who returned completed questionnaires within 15 days, four reported that their health status had degraded between test and retest. Were retained for test-retest reliability analysis 32 respondents, male in majority (74.3%) with a mean age of 13.4 years (SD 1.3) and a median age of 13 years (interquartile range 12.2–14.2).

Test-retest reliability was good for all GTS-QOL-French-Ado subscales, with ICCs values higher than 0.70, ranging from 0.74 to 0.82 (Table 4).

Convergent validity

As expected, correlations between GTS-QOL-French-Ado subscales and those of CDI, MASC and MOVES were positive (100% of hypotheses confirmed) (Fig 2).

All correlations between GTS-QOL-French-Ado subscales and CDI total score were significant. Moderate and strong correlations were found between CDI and the 'Psychological' and 'Social' subscales, respectively (r = 0.61 and 0.73). Very small correlations were found between CDI and 'Echo-coprophenomena/Obsessive-compulsive' and 'Physical' subscales (r = 0.28 and 0.26, respectively). A small correlation was found between CDI and the 'Cognitive' subscale (r = 0.46).

Correlations between GTS-QOL-French-Ado subscales and the MASC total score were all significant. They were moderate with GTS-QOL-French-Ado 'Psychological' and 'Social' subscales (r = 0.54 and 0.58, respectively), small with 'Echo-coprophenomena/Obsessive-compulsive' and 'Physical' subscales (r = 0.35 and 0.39, respectively) and very small with the 'Cognitive' subscale (r = 0.23). Moderate correlations were found between GTS-QOL-French-Ado 'Psychological' subscale and MASC 'Physical symptoms', and 'Separation Anxiety' subscales (r = 0.51 and 0.53, respectively). Correlations between the GTS-QOL-French-Ado 'Social' subscale and MASC 'Physical symptoms' (r = 0.50), 'Social Anxiety' (r = 0.61) and 'Separation Anxiety' (r = 0.52) subscales were moderate.

Results showed a small correlation between the total MOVES score and the 'Cognitive' subscale (r = 0.47), and moderate correlations with the other GTS-QOL-French-Ado subscales, but with all being significant (ranging from 0.52 to 0.63). Significant moderate correlations were found between the GTS-QOL-French-Ado 'Psychological' subscale and MOVES 'Vocal

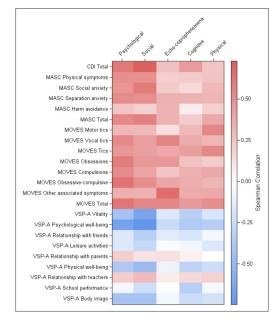


Fig 2. Convergent validity for GTS-QOL-French-Ado. Correlations represented on a HEATMAP: in red, positive correlations and in blue, negative correlations. Graduation in the colour indicates the strength of the correlation.

https://doi.org/10.1371/journal.pone.0278383.g002

tics' (r = 0.54), 'Obsessions' (r = 0.60), 'Compulsion' (r = 0.53) and 'Obsessive-compulsive' (r = 0.64) subscales; between the GTS-QOL-French-Ado 'Social' and MOVES 'Obsessive-compulsive' subscales (r = 0.51); between the GTS-QOL-French-Ado 'Echo-coprophenomena/ Obsessive-compulsive' subscale and MOVES 'Vocal tics' (r = 0.56) and 'Other associated symptoms' (r = 0.67) subscales; and between the GTS-QOL-French-Ado 'Physical' subscale and MOVES 'Motor tics' (r = 0.55) and 'Tics' (r = 0.55) subscales. Small correlations were found between the GTS-QOL-French-Ado 'Cognitive' subscale and MOVES subscales, ranging from 0.28 to 0.44.

The correlations between GTS-QOL-French-Ado and VSP-A subscales were negative, as expected, except for VSP-A 'Relationship with parents' and 'Relationship with teachers' subscales, for which correlations were positive (80% of hypotheses confirmed). The positive significant correlations were very small between these VSP-A subscales and the GST-QOL-French-Ado 'Psychological' subscale (r = 0.23 for the two subscales) and small between the VSP-A 'Relationship with teachers' and the GST-QOL-French-Ado 'Social' subscales (r = 0.31). The VSP-A 'Psychological' subscale (r = -0.67) and strongly with the 'Social' subscale (r = -0.75). The correlation between the GTS-QOL-French-Ado 'Social' and the VSP-A 'Vitality' subscales was moderate (r = -0.65). Other negative significant correlation coefficients ranged from -0.22 to -0.48, with the lowest ones being observed for the GTS-QOL-French-Ado 'Echo-coprophenomena/Obsessive-compulsive' subscale.

Association between sociodemographic and clinical characteristics and GTS-QOL-French-Ado subscale scores

No significant correlation was observed between GTS-QOL-French-Ado subscale scores and disease duration. A significant but very small correlation was found between the 'Social' subscale and age (r = 0.25). GTS-QOL-French-Ado subscale scores were not significantly different according to gender and comorbidities.

The number of current treatments for GTS was significantly correlated with all subscales, the higher the number of treatments the poorer the HRQoL: r = 0.29 with 'Psychological' subscale, r = 0.44 with the 'Social' subscale, r = 0.23 with the 'Echo-coprophenomena/Obsessive-compulsive' subscale, r = 0.35 with the 'Cognitive' subscale and r = 0.36 with the 'Physical' subscale.

The effect size of current vocal tics and medical monitoring on GTS-QOL-French-Ado subscales are showed in Fig 3.

Current vocal tics were significantly associated with worse HRQoL for the 'Echo-coprophenomena/Obsessive-compulsive' subscale, with a moderate ES.

Participants with multidisciplinary medical monitoring had a significantly worse HRQoL, except for the 'Echo-coprophenomena/Obsessive-compulsive' subscale, with moderate ES, the highest being for the 'Psychological' and 'Social' subscales.

Participants with medical monitoring provided by a psychiatrist or child psychiatrist had a significantly poorer HRQoL for the 'Psychological' subscale with a moderate ES. Medical monitoring by a psychologist was significantly associated with worse HRQoL for the 'Psychological' and 'Cognitive' subscales, with moderate ES.

Psychotherapy for treatment of tics was significantly associated with poorer HRQoL for the 'Psychological', 'Social', and 'Echo-coprophenomena/Obsessive-compulsive' subscales, with moderate ES. Psychotherapy for psychological suffering was significantly associated with worse HRQoL for the 'Psychological', 'Social' and 'Cognitive' subscales, with large ES.

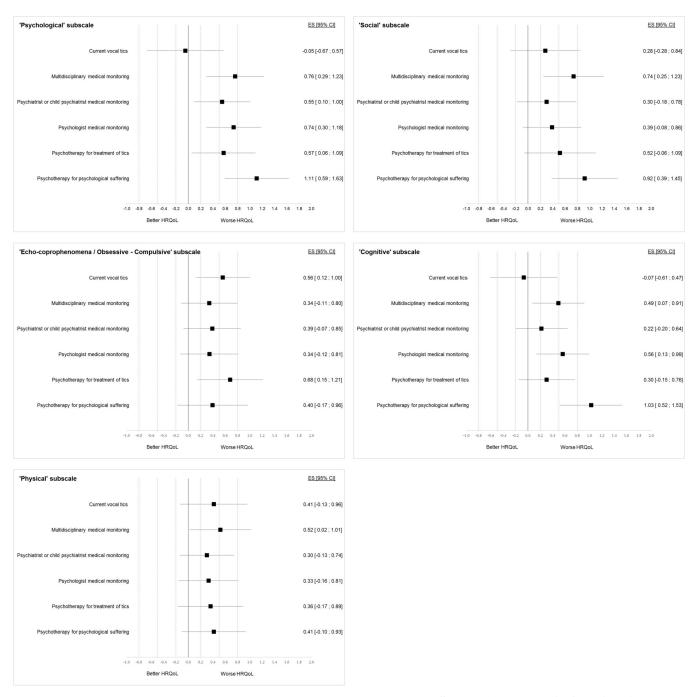


Fig 3. Effect size of sociodemographic and clinical factors on GTS-QOL-French-Ado subscales. Effect sizes (ES) are presented as forest plot with 95% confidence interval [95% CI] for each GTS-QOL-French-Ado subscale. The ES are given for 'Yes' versus 'No' values of the sociodemographic and clinical factors. Positive ES indicates worse HRQoL and negative ES better HRQoL. Dotted lines represent the threshold for small (0.2), moderate (0.5) and large (0.8) ES.

https://doi.org/10.1371/journal.pone.0278383.g003

Discussion

Our study described the evaluation of the psychometric properties of the GTS-QOL-French-Ado. It is also the first study to use a disease-specific questionnaire to assess the HRQoL of a sample of adolescents with GTS residing in France.

The adolescents with GTS who took part in this study were similar to those described elsewhere in terms of male-female ratio and age at first symptoms [1, 44]. The study population was representative owing to diversified recruitment, not only from a tertiary but also from a secondary referral centre and from a patient association, which is a strength of our study. The comprehensibility of the scale items was judged on the basis of a clinical sample, which however was small.

The GTS-QOL-French-Ado had good acceptability with very low percentages of missing values and good response distribution, indicating that the questionnaire is adapted to the target population. However, 41 of the participants in the study declared having received help (reading or writing) to fill in the questionnaire, mainly from their mothers. Nevertheless, they were not different from the others in terms of age, frequency and severity of current tics, and mental and behavioural disorders.

In parallel of our work (that began in 2012), two Italian and English versions of the GTS-QOL for children and adolescents, named the C&A-GTS-QOL, were developed and validated in 2013 and 2016 [45, 46]. The five-factor structure of the GTS-QOL-French-Ado differs from the four-factor structure of the Italian version and the six-factor structure of the Englishlanguage version of the C&A-GTS-QOL [45, 46] and from the six-factor structure of the GTS-QOL-French for adults [14]. Compared to the Italian version [45], the GTS-QOL-French-Ado has one additional subscale, the 'Social' subscale, and the other four subscales are not composed of exactly the same items. Compared to the English-language version of the C&A-GTS-QOL [46], the GTS-QOL-French-Ado does not have an 'ADL' subscale, and obsessive-compulsive symptoms and echo-coprophenomena are grouped together in one subscale. Compared to the GTS-QOL-French for adults, the 'Psychological' subscale comprises the three items of the 'Obsessive-compulsive' subscale. A 'Psychological' subscale exists in all versions. Apart from the English-language version, which is a little different, this factor contains the largest number of items and explains a large part of the variance (31.4%) in the GTS-QOL--French-Ado, as in the GTS-OOL-French for adults (41.2%) and the Italian version of the C&A-GTS-QOL (34.0%). This is perfectly consistent with the importance of this domain of the self-reported disease-specific quality of life in GTS [4]. Item 16 (Depressed mood) overlaps between the 'Psychological' and 'Social' subscales in the GTS-QOL-French-Ado, we chose to place it in the 'Social' subscale, enhancing the psychometric properties of the subscale. Our choice is consistent with recent results concerning associations of loneliness and social isolation with depressive symptoms among adolescents [47, 48]. Moreover, in the Italian and English versions of the C&A-GTS-QOL, item 16 loaded on a psychological factor that comprised items of the GTS-QOL-French-Ado 'Social' subscale.

Unlike in the Italian and English-language versions of the C&A-GTS-QOL [45, 46], the 'Psychological' subscale of the GTS-QOL-French-Ado does not include items related to social domain grouped together in the 'Social' subscale. A 'Social' subscale also exists in the GTS-QOL-French for adults [14]. Several studies found impaired social functioning and peer relationship problems in youths with GTS [4, 49, 50]. The emergence of this 'Social' subscale could be of great use to specifically assess the social dimension of HRQoL.

The 'Echo-coprophenomena/Obsessive-compulsive' subscale is close to that of the GTS-QOL-French for adults. Item 11 (Difficulty concentrating) overlaps between the 'Cognitive' and 'Physical' subscales in the GTS-QOL-French-Ado. We opted to place this item in the 'Cognitive' subscale, because it is relevant from a clinical and psychometrical point of view. The 'Cognitive' subscale is identical in the different versions for adults and children/adoles-cents of the GTS-QOL (except for the English-language C&A-GTS-QOL, in which the 'Cognitive' subscale also includes items generally classified in the 'Psychological' dimension). This subscale explains the fairly similar proportion of the variance (about 6%) in all these studies. It

also suggests that the HRQoL of adolescents with GTS could be markedly affected by cognitive factors, which had not been evidenced so far in adolescents.

We performed an exploratory factor analysis (EFA) instead of a confirmatory factor analysis (CFA), to explore the possible underlying factor structure of the GTS-QOL-French-Ado without imposing a preconceived structure on the outcome. In the framework of a CFA, a hypothesized model is established and the CFA confirm that it provides a good fit to the observed data. This makes CFA a method suited for validation of instruments with a predefined measurement model. However, given previous studies on the GTS-QOL for adults [12, 14] or adapted for adolescents [45, 46] that found different factor structures, such theoretical model seems lacking. Moreover, the perception and definition of HRQoL may vary from adults to adolescents and could impact the factorial structure of the scale. Another reason to not have performed a CFA is the sample size of our study, which is a major inconvenience to conduct a CFA. Recommendations for the sample size when conducting a CFA are disparate, ranging from 150 to 1000 subjects [51], and the large sample size is a more crucial requirement in CFA compared to EFA [52].

The GTS-QOL-French-Ado subscales showed good internal consistency, except for the 'Physical' subscale. In the English version of the C&A-GTS-QOL, this dimension showed also moderate internal consistency with a Cronbach' alpha coefficient value of 0.50 [46]. The item-total consistency was good. The inter-subscale correlations were satisfactory. The test-retest reliability, which is an essential property [53], showed good reliability for all subscales. This property was not explored in the Italian and English versions of the C&A-GTS-QOL [45, 46].

Lastly, the GTS-QOL-French-Ado had good convergent validity when compared to the CDI, MASC, MOVES, and VSP-A questionnaires (92.2% of hypotheses were met). We found positive correlations between the 'Psychological' subscale and the CDI and MASC total scores evaluating, respectively, depression and anxiety, which have been shown to affect the HRQoL of persons with GTS [4, 10]. Also important are the correlations between the CDI and MASC total scores and the 'Social' subscale of the GTS-QOL-French-Ado, which are consistent with results of previous studies [54, 55]. Su et al. (2017) compared the C&A-GTS-QOL with the Paediatric Quality of Life Inventory 4.0 (PedsQL) [46]. We propose a different approach that shows a good convergent validity of the GTS-QOL-French-Ado with the VSP-A and was used in the first study of the HRQoL of French-speaking adolescents with GTS [15]. We found logical negative strong correlations between the 'Psychological' and 'Social' subscales of the GTS-QOL-French-Ado and the VSP-A 'Psychological well-being' subscale.

The assessment made with the GTS-QOL-French-Ado and the VSP-A showed that the HRQoL of the adolescents with GTS was overall impaired and confirmed the results of the first study made in France [15]. Our findings are also consistent with those of previous studies in other countries [4].

The major limitation of our study concerns the sample size. The recommended sample size for the factor analysis and the reliability test could not be included [18, 19]. We obtained a ratio of 3.1 respondents for each question, which might be a limitation for the factor analysis. The factorial structure of the GTS-QOL-French-Ado showed cross-loadings for 5 items. Neither the English-language nor the Italian C&A-GTS-QOL validations indicated whether items loaded on several subscales [45, 46]. Despite the fact that the retest was proposed to all adolescents included in a second time, the resulted number of participants in the test-retest reliability was lower than the one attempted. Nevertheless, in the adapted COSMIN Risk of Bias checklist [19], no recommendation was made on the sample size required for reliability analysis and good agreement was obtained in our study for all subscales despite the limited number of participants. Further evaluation of the psychometric properties of the GTS-QOL-French-Ado are needed on larger samples to confirm our first results, and notably its five-factor structure.

However, to our knowledge, our study, using a specific HRQoL instrument, is one of those including the higher number of adolescents with GTS [4, 49, 56-60].

The self-completion of questionnaires could be considered as a limitation of our work. We cannot exclude that the rate of some comorbidities was slightly underestimated, nor that adolescents who had high rates of tics or certain comorbidities, especially mental and behavioural disorders, were less actively involved in the study. However, we took care to assess all comorbidities—those declared by the adolescents and those indicated by the treatments they were receiving. Additionally, our wider recruitment is reflected in both the average severity of SGT and the average rate of comorbid mental and behavioural disorders. Finally, we did not study sensitivity to change after treatment.

Conclusion

The GTS-QOL-French-Ado questionnaire, which has shown satisfactory internal consistency, convergent validity and reliability, is well suited to assess the HRQoL of French-speaking adolescents with GTS. This disease-specific instrument can therefore be preferred to other generic instruments to assess HRQoL in French-speaking adolescents with GTS. Further studies on larger sample to confirm these first results and longitudinal studies to assess responsiveness to change with therapeutic interventions would be of great interest.

Supporting information

S1 File. The GTS-QOL-French-Ado. (PDF)

S1 Fig. Scree plot of the eigenvalues for the factor analysis of the GTS-QOL-French-Ado. (TIF)

S1 Table. Factor loadings from the factor analysis of the GTS-QOL-French-Ado items. (DOCX)

S2 Table. Corrected item-total correlations for the GTS-QOL-French-Ado subscales. (DOCX)

Acknowledgments

Members of the The Syndrome de Gilles de La Tourette Study Group are Diane Cyrille, Clement Debosque, Philippe Derost, Loïc Duron, Candy Guiguet-Auclair, Isabelle Jalenques (leader of the group, <u>ijalenques@chu-clermontferrand.fr</u>), Sophie Lauron, Guillaume Legrand and Fabien Rondepierre (CHU Clermont-Ferrand, Clermont-Ferrand, France); Clara Jameux, Urbain Tauveron-Jalenques and Jeffrey Watts (Université Clermont Auvergne, Clermont-Ferrand, France); Andreas Hartmann (Assistance Publique-Hôpitaux de Paris AP-HP, Paris, France),

The authors thank the participants, and J Watts for advice on the English version of the manuscript, and the "Association Française Syndrome Gilles de la Tourette" for its help in the realization of the study.

Author Contributions

Conceptualization: Isabelle Jalenques, Candy Guiguet-Auclair, Philippe Derost, Urbain Tauveron—Jalenques, Fabien Rondepierre.

Data curation: Diane Cyrille, Clement Debosque, Clara Jameux.

Formal analysis: Candy Guiguet-Auclair, Fabien Rondepierre.

Funding acquisition: Isabelle Jalenques.

Investigation: Diane Cyrille, Clement Debosque, Clara Jameux.

Methodology: Isabelle Jalenques, Candy Guiguet-Auclair, Urbain Tauveron—Jalenques, Fabien Rondepierre.

Project administration: Fabien Rondepierre.

Resources: Isabelle Jalenques, Philippe Derost, Sophie Lauron, Fabien Rondepierre.

Software: Candy Guiguet-Auclair.

Supervision: Isabelle Jalenques, Andreas Hartmann, Fabien Rondepierre.

Validation: Isabelle Jalenques, Andreas Hartmann, Sophie Lauron.

Visualization: Diane Cyrille, Philippe Derost.

Writing - original draft: Isabelle Jalenques, Candy Guiguet-Auclair, Fabien Rondepierre.

Writing – review & editing: Andreas Hartmann, Sophie Lauron, Urbain Tauveron— Jalenques.

References

- 1. American Psychiatrist Association. Diagnostic and Statistical Manual of Mental Disorders (DSM). Fifth Edition. American Psychiatrist Association; 2013.
- Knight T, Steeves T, Day L, Lowerison M, Jette N, Pringsheim T. Prevalence of Tic Disorders: A Systematic Review and Meta-Analysis. Pediatric Neurology. 2012; 47:77–90. https://doi.org/10.1016/j.pediatrneurol.2012.05.002 PMID: 22759682
- Scharf JM, Miller LL, Gauvin CA, Alabiso J, Mathews CA, Ben-Shlomo Y. Population prevalence of Tourette syndrome: a systematic review and meta-analysis. Mov Disord. 2015; 30:221–8. <u>https://doi.org/10.1002/mds.26089</u> PMID: 25487709
- Evans J, Seri S, Cavanna AE. The effects of Gilles de la Tourette syndrome and other chronic tic disorders on quality of life across the lifespan: a systematic review. Eur Child Adolesc Psychiatry. 2016; 25:939–48. https://doi.org/10.1007/s00787-016-0823-8 PMID: 26880181
- Robertson MM, Eapen V, Singer HS, Martino D, Scharf JM, Paschou P, et al. Gilles de la Tourette syndrome. Nat Rev Dis Primers. 2017; 3:16097. https://doi.org/10.1038/nrdp.2016.97 PMID: 28150698
- Elstner K, Selai CE, Trimble MR, Robertson MM. Quality of Life (QOL) of patients with Gilles de la Tourette's syndrome. Acta Psychiatr Scand. 2001; 103:52–9. https://doi.org/10.1034/j.1600-0447.2001. 00147.x PMID: 11202129
- Storch EA, Merlo LJ, Lack C, Milsom VA, Geffken GR, Goodman WK, et al. Quality of Life in Youth With Tourette's Syndrome and Chronic Tic Disorder. Journal of Clinical Child & Adolescent Psychology. 2007; 36:217–27. https://doi.org/10.1080/15374410701279545 PMID: 17484694
- Bernard BA, Stebbins GT, Siegel S, Schultz TM, Hays C, Morrissey MJ, et al. Determinants of quality of life in children with Gilles de la Tourette syndrome: Determinants of Quality of Life in Children. Movement Disorders. 2009; 24:1070–3.
- Müller-Vahl K, Dodel I, Müller N, Münchau A, Reese JP, Balzer-Geldsetzer M, et al. Health-related quality of life in patients with Gilles de la Tourette's syndrome. Mov Disord. 2010; 25:309–14. https://doi.org/ 10.1002/mds.22900 PMID: 20063404
- Jalenques I, Galland F, Malet L, Morand D, Legrand G, Auclair C, et al. Quality of life in adults with Gilles de la Tourette Syndrome. BMC Psychiatry. 2012; 12:109. https://doi.org/10.1186/1471-244X-12-109 PMID: 22888766
- 11. Guyatt GH. Measuring Health-Related Quality of Life: General Issues. Vol. 4, Canadian Respiratory Journal. Hindawi; 1997: p. e271269.
- Cavanna AE, Schrag A, Morley D, Orth M, Robertson MM, Joyce E, et al. The Gilles de la Tourette syndrome-quality of life scale (GTS-QOL): development and validation. Neurology. 2008; 71:1410–6. https://doi.org/10.1212/01.wnl.0000327890.02893.61 PMID: 18955683

- The ESSTS Guidelines Group, Cath DC, Hedderly T, Ludolph AG, Stern JS, Murphy T, et al. European clinical guidelines for Tourette Syndrome and other tic disorders. Part I: assessment. European Child & Adolescent Psychiatry. 2011; 20:155–71. https://doi.org/10.1007/s00787-011-0164-6 PMID: 21445723
- Jalenques I, Cyrille D, Derost P, Hartmann A, Lauron S, Jameux C, et al. Cross-cultural adaptation and psychometric evaluation of the French version of the Gilles de la Tourette Syndrome Quality of Life Scale (GTS-QOL). Carvalho S, éditeur. PLoS ONE. 2020; 15:e0243912. <u>https://doi.org/10.1371/journal.pone.0243912 PMID: 33351837</u>
- Jalenques I, Auclair C, Morand D, Legrand G, Marcheix M, Ramanoel C, et al. Health-related quality of life, anxiety and depression in parents of adolescents with Gilles de la Tourette syndrome: a controlled study. Eur Child Adolesc Psychiatry. 2017; 26:603–17. https://doi.org/10.1007/s00787-016-0923-5 PMID: 27942998
- Silvestri PR, Chiarotti F, Baglioni V, Neri V, Cardona F, Cavanna AE. Health-related quality of life in patients with Gilles de la Tourette syndrome at the transition between adolescence and adulthood. Neurol Sci. 2016; 37:1857–60. https://doi.org/10.1007/s10072-016-2682-y PMID: 27457656
- Shields A, Gwaltney C, Tiplady B, Paty J, Shiffman S. Grasping the FDA's PRO Guidance. Applied Clinical Trials. 2006; 15:69–72.
- COSMIN—Improving the selection of outcome measurement instruments. COSMIN. Available from: https://www.cosmin.nl/
- Mokkink LB, de Vet HCW, Prinsen CAC, Patrick DL, Alonso J, Bouter LM, et al. COSMIN Risk of Bias checklist for systematic reviews of Patient-Reported Outcome Measures. Qual Life Res. 2018; 27:1171–9. https://doi.org/10.1007/s11136-017-1765-4 PMID: 29260445
- Terwee CB, Bot SDM, de Boer MR, van der Windt DAWM, Knol DL, Dekker J, et al. Quality criteria were proposed for measurement properties of health status questionnaires. J Clin Epidemiol. 2007; 60:34–42. https://doi.org/10.1016/j.jclinepi.2006.03.012 PMID: 17161752
- Mack K, Moor L. Versions françaises d'échelles d'évaluation de la dépression: Les échelles CDI et ISC de Maria Kovacs. Neuropsychiatrie de l'Enfance et de l'Adolescence. 1982; 30:627–52.
- 22. Turgeon L, Chartrand É, Robaey P, Gauthier AK. Qualités psychométriques de la version québécoise du Multidimensional Anxiety Scale for Children (MASC). [Psychometric properties of a French version of the Multidimensional Anxiety Scale for Children (MASC).]. Revue Francophone de Clinique Comportementale et Cognitive. 2006;11.
- Jalenques I, Guiguet-Auclair C, Derost P, Joubert P, Foures L, Hartmann A, et al. The MOVES (Motor tic, Obsessions and compulsions, Vocal tic Evaluation Survey): cross-cultural evaluation of the French version and additional psychometric assessment. J Neurol. 2018; 265:678–87. <u>https://doi.org/10.1007/</u> s00415-018-8769-z PMID: 29392455
- Simeoni M, Auquier P, Antoniotti S, Sapin C, San Marco J. Validation of a French health-related quality of life instrument for adolescents: the VSP-A. Quality of life research: an international journal of quality of life aspects of treatment, care and rehabilitation. 2000. <u>https://doi.org/10.1023/a:1008957104322</u> PMID: <u>11131932</u>
- 25. Kovacs M. The Children's Depression, Inventory (CDI). Psychopharmacol Bull. 1985; 21:995–8. PMID: 4089116
- Castaneda A, McCandless BR, Palermo DS. The Children's Form of the Manifest Anxiety Scale. Child Development. 1956; 27:317. PMID: 13356330
- Gaffney GR, Sieg K, Hellings J. The MOVES: A Self-Rating Scale for Tourette's Syndrome. Journal of Child and Adolescent Psychopharmacology. 1994; 4:269–80.
- Martino D, Pringsheim TM, Cavanna AE, Colosimo C, Hartmann A, Leckman JF, et al. Systematic review of severity scales and screening instruments for tics: Critique and recommendations. Mov Disord. 2017; 32:467–73. https://doi.org/10.1002/mds.26891 PMID: 28071825
- Jalenques I, Guiguet-Auclair C, Cyrille D, Debosque C, Derost P, Hartmann A, et al. The French version of the Gilles de la Tourette Syndrome Quality of Life Scale for adolescents (GTS-QOL-French-Ado): adaptation and psychometric evaluation. Mendeley Data; 2022. V1. Available from: <u>https://data.mendeley.com/datasets/535ctxxsn5/1</u>
- Costello AB, Osborne JW. Best practices in exploratory factor analysis: Four recommendations for getting the most from your analysis. Practical Assessment, Research & Evaluation. 2005; 10(7).
- 31. Kaiser HF, Rice J. Jiffy Little, Mark Iv. Educational and Psychological Measurement. 1974; 34:111–7.
- Cattell RB. The Scree Test For The Number Of Factors. Multivariate Behav Res. 1 1966; 1:245–76. https://doi.org/10.1207/s15327906mbr0102_10 PMID: 26828106
- McHorney CA. Methodological Inquiries in Health Status Assessment: Medical Care. 1998; 36:445–8. https://doi.org/10.1097/00005650-199804000-00001 PMID: 9544585
- 34. Cronbach LJ. Coefficient alpha and the internal structure of tests. Psychometrika. 1951; 16:297–334.

- McDonald RP. Test theory: A unified treatment. Mahwah, NJ, US: Lawrence Erlbaum Associates Publishers; 1999. xi, 485 p. (Test theory: A unified treatment).
- 36. Nunnally JC, Bernstein IH. Psychometric theory (3rd ed.). McGraw-Hill, Inc. New York: NY; 1994.
- **37.** Hair JF. Multivariate data analysis: a global perspective. 7th ed. Upper Saddle River, N.J.: Pearson Education; 2010. 800 p.
- Gandek B, Ware JE. Methods for validating and norming translations of health status questionnaires: the IQOLA Project approach. International Quality of Life Assessment. J Clin Epidemiol. 1998; 51:953– 9. https://doi.org/10.1016/s0895-4356(98)00086-9 PMID: 9817112
- Ware JE, Brook R, Williams K, Stewart A, Davies-Avery A. Conceptualisation and Measurement of Health for Adults in the Health Insurance Study. In: Model of Health and Methodology. Santa Monica, USA: RAND Corporation; 1980.
- Hinkle DE, Wiersma W, Jurs SG. Applied statistics for the behavioral sciences [Internet]. 5th ed. Boston, Mass.: Houghton Mifflin; London: Hi Marketing; 2002.
- Bartko JJ. On various intraclass correlation reliability coefficients. Psychological Bulletin. 1976; 83:762– 5.
- Hedges LV. Distribution Theory for Glass's Estimator of Effect Size and Related Estimators. Journal of Educational Statistics. 1981; 6:107–28.
- 43. Cohen J. Statistical power analysis for the behavioral sciences. 2nd ed. Hillsdale, N.J: L. Erlbaum Associates; 1988. 567 p.
- Freeman RD, Fast DK, Burd L, Kerbeshian J, Robertson MM, Sandor P. An international perspective on Tourette syndrome: selected findings from 3,500 individuals in 22 countries. Dev Med Child Neurol. 2000; 42:436–47. https://doi.org/10.1017/s001216220000839 PMID: 10972415
- 45. Cavanna AE, Chiara L, Claudia S, Rosanna B, Eddy CM, Silvestri PR, et al. The Gilles de la Tourette Syndrome-Quality of Life Scale for children and adolescents (C&A-GTS-QOL): Development and validation of the Italian version. Behavioural Neurology. 2013:95–103.
- Su MT, McFarlane F, Cavanna AE, Termine C, Murray I, Heidemeyer L, et al. The English Version of the Gilles de la Tourette Syndrome-Quality of Life Scale for Children and Adolescents (C&A-GTS-QOL). J Child Neurol. 2017; 32:76–83.
- Christiansen J, Qualter P, Friis K, Pedersen S, Lund R, Andersen C, et al. Associations of loneliness and social isolation with physical and mental health among adolescents and young adults. Perspect Public Health. 2021; 141:226–36. https://doi.org/10.1177/17579139211016077 PMID: 34148462
- Viduani A, Benetti S, Martini T, Buchweitz C, Ottman K, Wahid SS, et al. Social isolation as a core feature of adolescent depression: a qualitative study in Porto Alegre, Brazil. International Journal of Qualitative Studies on Health and Well-being. 2021; 16:1978374. <u>https://doi.org/10.1080/17482631.2021</u>. 1978374 PMID: 34592914
- 49. O'Hare D, Helmes E, Reece J, Eapen V, McBain K. The Differential Impact of Tourette's Syndrome and Comorbid Diagnosis on the Quality of Life and Functioning of Diagnosed Children and Adolescents. J Child Adolesc Psychiatr Nurs. 2016; 29:30–6. https://doi.org/10.1111/jcap.12132 PMID: 26991016
- Eddy CM, Rizzo R, Gulisano M, Agodi A, Barchitta M, Calì P, et al. Quality of life in young people with Tourette syndrome: a controlled study. J Neurol. 2011; 258:291–301. https://doi.org/10.1007/s00415-010-5754-6 PMID: 20859745
- Anthoine E, Moret L, Regnault A, Sébille V, Hardouin JB. Sample size used to validate a scale: a review of publications on newly-developed patient reported outcomes measures. Health Qual Life Outcomes. 2014; 12:176. https://doi.org/10.1186/s12955-014-0176-2 PMID: 25492701
- Kyriazos TA. Applied Psychometrics: Sample Size and Sample Power Considerations in Factor Analysis (EFA, CFA) and SEM in General. PSYCH. 2018; 09:2207–30.
- 53. Fitzpatrick R, Davey C, Buxton MJ, Jones DR. Evaluating patient-based outcome measures for use in clinical trials. Health Technol Assess. 1998; 2:i–iv, 1–74. PMID: 9812244
- Rizzo R, Gulisano M, Pellico A, Calì PV, Curatolo P. Tourette syndrome and comorbid conditions: a spectrum of different severities and complexities. J Child Neurol. 2014; 29:1383–9. https://doi.org/10. 1177/0883073814534317 PMID: 24832397
- 55. Lewin AB, Storch EA, Conelea CA, Woods DW, Zinner SH, Budman CL, et al. The roles of anxiety and depression in connecting tic severity and functional impairment. J Anxiety Disord. 2011; 25:164–8. https://doi.org/10.1016/j.janxdis.2010.08.016 PMID: 20889290
- 56. Dabrowski J, King J, Edwards K, Yates R, Heyman I, Zimmerman-Brenner S, et al. The Long-Term Effects of Group-Based Psychological Interventions for Children With Tourette Syndrome: A Randomized Controlled Trial. Behavior Therapy. 2018; 49:331–43. <u>https://doi.org/10.1016/j.beth.2017.10.005</u> PMID: 29704964

- **57.** Rizzo R, Pellico A, Silvestri P, Chiarotti F, Cardona F. A randomized controlled trial comparing behavioral, educational, and pharmacological treatments in youths with chronic tic disorder or Tourette syndrome. Frontiers in psychiatry 2018;9.
- Erbilgin Gün S, Kilincaslan A. Quality of Life Among Children and Adolescents With Tourette Disorder and Comorbid ADHD: A Clinical Controlled Study. J Atten Disord. 2019; 23:817–27. https://doi.org/10. 1177/1087054718772158 PMID: 29707998
- 59. Solís García G, Jové Blanco A, Chacón Pascual A, Vázquez López M, Castro de Castro P, Carballo Belloso JJ, et al. Calidad de vida y comorbilidades psiquiátricas en pacientes pediátricos con síndrome de Gilles de la Tourette. RevNeurol. 2021; 73:339.
- 60. Coffey B, Jankovic J, Claassen DO, Jimenez-Shahed J, Gertz BJ, Garofalo EA, et al. Efficacy and Safety of Fixed-Dose Deutetrabenazine in Children and Adolescents for Tics Associated With Tourette Syndrome: A Randomized Clinical Trial. JAMA Netw Open. 2021; 4:e2129397. https://doi.org/10.1001/ jamanetworkopen.2021.29397 PMID: 34661664