

## Consequences of large impacts on Enceladus' core shape

J. Monteux, G. Collins, G. Tobie, Gael Choblet

### ▶ To cite this version:

J. Monteux, G. Collins, G. Tobie, Gael Choblet. Consequences of large impacts on Enceladus' core shape. Icarus, 2016, 264, pp.300 - 310. 10.1016/j.icarus.2015.09.034 . hal-01637425

# HAL Id: hal-01637425 https://uca.hal.science/hal-01637425

Submitted on 16 Jan 2018

**HAL** is a multi-disciplinary open access archive for the deposit and dissemination of scientific research documents, whether they are published or not. The documents may come from teaching and research institutions in France or abroad, or from public or private research centers.

L'archive ouverte pluridisciplinaire **HAL**, est destinée au dépôt et à la diffusion de documents scientifiques de niveau recherche, publiés ou non, émanant des établissements d'enseignement et de recherche français ou étrangers, des laboratoires publics ou privés.

## . Consequences of large impacts on Enceladus' core shape

J. Monteux<sup>a,b</sup>, G. S. Collins<sup>c</sup>, G. Tobie<sup>b</sup>, G. Choblet<sup>b</sup>

<sup>a</sup>Laboratoire Magmas et Volcans, Université Blaise Pascal, CNRS, IRD, Clermont-Ferrand,
 France.
 <sup>b</sup>Laboratoire de Planétologie et de Géodynamique de Nantes

<sup>c</sup>Impacts and Astromaterials Research Centre, Department of Earth Science and Engineering, Imperial College London.

#### Abstract

The intense activity on Enceladus suggests a differentiated interior consisting of a rocky core, an internal ocean and an icy mantle. However, topography and gravity data suggests large heterogeneity in the interior, possibly including significant core topography. In the present study, we investigated the consequences 12 of collisions with large impactors on the core shape. We performed impact simulations using the code iSALE2D considering large differentiated impactors with radius ranging between 25 and 100 km and impact velocities ranging between 0.24 to 2.4 km/s. Our simulations showed that the main controlling parameters for the post-impact shape of Enceladus' rock core are the impactor radius and velocity and to a lesser extent the presence of an internal water ocean and 18 the porosity and strength of the rock core. For low energy impacts, the im-19 pactors do not pass completely through the icy mantle. Subsequent sinking and spreading of the impactor rock core lead to a positive core topographic anomaly. For moderately energetic impacts, the impactors completely penetrate through the icy mantle, inducing a negative core topography surrounded by a positive 23 anomaly of smaller amplitude. The depth and lateral extent of the excavated area is mostly determined by the impactor radius and velocity. For highly energetic impacts, the rocky core is strongly deformed, and the full body is likely to be disrupted. Explaining the long-wavelength irregular shape of Enceladus'

- core by impacts would imply multiple low velocity (< 2.4 km/s) collisions with
- deca-kilometric differentiated impactors, which is possible only after the LHB
- 30 period.
- 31 Keywords: Enceladus, Impact processes, Cratering, Interiors, Accretion

#### 1. Introduction

Despite its small size (R=252 km), Saturn's moon Enceladus is one of the most geologically active body of the Solar System. Its surprising endogenic activity is characterized by a very active province at the South Pole, from which eruptions of water vapor and ice grains emanating from warm tectonic ridges have been observed by the Cassini spacecraft ( $Porco\ et\ al.$ , 2006;  $Hansen\ et\ al.$ , 2006;  $Waite\ et\ al.$ , 2006;  $Spencer\ et\ al.$ , 2006). This activity is associated with a huge heat power estimated between 5 and 15 GW from thermal emission ( $Spencer\ and\ Nimmo$ , 2013), which implies a warm interior, consistent with a liquid water layer underneath the ice shell and a differentiated interior ( $Nimmo\ et\ al.$ , 2007;  $Schubert\ et\ al.$ , 2007). Models of tidal dissipation may explain why the activity is concentrated at the poles, where dissipation is predicted to be maximal ( $Tobie\ et\ al.$ , 2008;  $Behounkova\ et\ al.$ , 2010). However, there is still no satisfactory explanation for why this activity is located only in the south, and not in the north.

47

Based on the global shape data which show a depression at the south pole (*Thomas et al.*, 2007), it has been proposed that the ocean may be located only in the southern hemisphere (*Collins and Goodman*, 2007), thus explaining why the activity would be concentrated at the south (*Tobie et al.*, 2008). Gravity and shape data indicate that such an ocean would be at depths of about 30 to 40 kilometers and extend up to south latitudes of about 50°(*Iess et al.*, 2014). It has been proposed that the dichotomy between the north and south

hemispheres may be the result of asymmetry in core shape (*McKinnon*, 2013).

Due to the low pressure and moderate temperature expected in Enceladus' core, large topography anomalies may indeed be retained on very long periods of time (*McKinnon*, 2013) and may explain why convection-driven activities in the ice shell is confined only to the south polar terrain (*Showman et al.*, 2013). Besides the south polar depression, core topography anomalies could explain, at least partly, the existence of other big depressions observed at moderate latitudes (between 15°S and 50°N) and uncorrelated with any geological boundaries (*Schenk and McKinnon*, 2009).

64

McKinnon (2013) proposed three hypotheses to explain the possible irregularity of Enceladus' rocky core: accretional melting of the outer region of the icy moon associated with a degree-one instability; accretion of icy protomoons around irregular rock chunks; and collisional merger of two previously differentiated protomoons. Here we test the latter hypothesis by investigating the consequences of the collision of a large differentiated impactor on the shape of Enceladus' core. Collisions with large differentiated bodies were likely at the end of satellite accretion, during the final assemblage phase (e.g. Asphaug and 72 Reufer, 2013). Large impact basins on other saturnian moons (e.g. Iapetus 73 (Giese et al., 2008), Mimas (Schenk, 2011), Titan (Neish and Lorenz, 2012)) and other solar system bodies (e.g. Vesta (Schenk et al., 2012)) could represent remnant evidences of such collisions. Large impacts occurring at the end of the accretion and after, during the rest of the satellite's evolution, likely influenced the internal structure and especially the shape of its rocky core. It is also important to determine the conditions under which Enceladus would have survived disruption by collisions with deca-kilometric objects, which would place constraints on its accretion and the subsequent impact history.

To constrain the consequences of large-scale impacts on Enceladus, we simulated head-on collisions of differentiated impactors with diameter ranging between 50 and 200 km using the iSALE2D shock physics code (Wünnemann et al., 2006; Collins et al., 2004; Davison et al., 2010). From these simulations, we tracked the evolution of rock fragments coming from the impactor and the impact-induced modification of Enceladus's core shape. In particular, we quantified the sensitivity in these outcomes to key model parameters, such as impactor velocity and radius, as well as structure and mechanical properties of Enceladus' interior (porosity, strength, temperature profile, core size, presence of an internal ocean). In section 2, we describe our numerical modelling approach; in section 3 we present our results. We discuss our results in the context of the presence of a water ocean in section 4. Conclusions are highlighted in section 5.

96

82

#### 97 2. Impact modeling

To model the thermo-mechanical evolution of material during an impact between two differentiated icy bodies, we use iSALE2D (Wünnemann et al., 2006; Collins et al., 2004). This numerical model is a multi-rheology, multi-material 100 shock physics code based on the SALE hydrocode (Amsden et al., 1980) that 101 has been extended and modified specifically to model planetary-scale impact 102 crater formation (e.g., Amsden et al., 1980; Melosh et al., 1992; Ivanov et al., 103 1997; Collins et al., 2004; Wünnemann et al., 2006; Davison et al., 2010). In 104 our simulations, the target structure and the impactor were simplified to two-105 or three-layer spherical bodies consisting of a rocky core, an icy mantle and for 106 the three-layer case an internal ocean. Interpretation of gravity data collected

by the Cassini spacecraft indicates that the core density could be as low as 2400 108 kg m<sup>-3</sup>, corresponding to a core radius of about 200 km (*Iess et al.*, 2014). 109 However, as Enceladus appears to be relatively far from hydrostatic equilibrium 110 (Iess et al., 2014), there are still significant uncertainties on the core radius 111 and density. The low core density inferred from gravity data suggests that the 112 rocky core might be significantly porous, with pores filled by water ice and/or 113 liquid water, and that a significant fraction of the core may consist of hydrated 114 silicate minerals. Currently, iSALE2D does not have provision to describe the 115 behavior of an ice-rock or water-rock mixture. In our simulations, for simplicity, 116 we assume complete segregation of the rock and ice-water phase into discrete 117 layers and we consider dunite as representative of the rock phase (with density  $\rho_s = 3330 \text{ kg m}^{-3}$ ). We reduce the density of the core by including some ini-119 tial porosity  $\phi$  (defined as the ratio of pore volume to total volume) within it, varying from 0 to 50%, corresponding to radius varying between typically 160 121 km and 200 km. Assuming a core made of pure dunite, a radius as large as 200 122 km is consistent with a core porosity of about 50%, which is at the upper end 123 of the estimated porosity in large asteroids (Lindsay et al., 2015). A significant 124 fraction of the core may also consist of hydrated minerals such as serpentine. 125 In this case a 200 km core radius would imply a lower porosity. For simplicity, 126 we consider only dunite as core materials and vary the porosity up to values of 127 50%. We also test the possible effect of porosity in the ice shell by considering 128 values up to 20% as suggested by Besserer et al. (2013). 129

130

In our models, we consider the extreme case where the pores of both ice and rocks consist of voids, and are not filled with secondary materials (i.e. water or ice in rock pores). The difference between saturated porosity (with ice or liquid water) and voids may lead to differences in terms of mechanical and thermal properties. This aspect will be discussed in the last section. The effect of both rock and ice porosity is treated using the  $\epsilon - \alpha$  porosity compaction model (Wünnemann et al., 2006; Collins et al., 2013), which accounts for the collapse of pore space by assuming that the compaction function depends upon volumetric strain. For sake of simplicity, we assume that the impactor material has an identical composition and porosity to those of the target.

141

The impact velocity  $v_{imp}$  can be decomposed into two contributions:

$$v_{imp} = \sqrt{v_{esc}^2 + v_{\infty}^2} \tag{1}$$

where  $v_{esc}$  is the escape velocity of the impacted planet and  $v_{\infty}$  is the velocity of the impactor at a distance much greater than that over which the gravitational 144 attraction of the impacted planet is important. The escape velocity of Ence-145 ladus is  $v_{esc} = 240$  m/s. As we consider collisions with relatively large objects 146  $(R_{imp} = 25 - 100 \text{ km})$ , we limit our analysis to moderate relative velocities, varying between  $v_{esc}$  and  $10 \times v_{esc}$ , in order to limit the impact-induced defor-148 mation of the satellite and avoid full disruption (Benz and Asphaug, 1999; Asphauq, 2010). Moreover, this low-velocity impact regime is representative of the 150 collisional environment at the end of the accretion. Indeed, N-body simulations 151 from Dwyer et al. (2013) show that random impact velocity of proto-satellites 152 mostly ranges between  $v_{esc}$  and  $5v_{esc}$ . 153

154

We approximated the thermodynamic response of the icy material using the Tillotson EoS for Ice as in *Bray et al.* (2008) and of the rocky material using the ANEOS EoS for dunite material as in *Benz et al.* (1989); *Davison et al.* (2010) (see Tab. 1 for parameter values). Standard strength parameters for dunite were used to form the static strength model for the rocky core (*Collins et al.*, 2004;

Davison et al., 2010). The static strength model for ice used in iSALE was de-160 rived from low temperature, high pressure laboratory data and accounts for the 161 material strength dependence on pressure, damage and thermal softening (Bray 162 et al., 2008). We also explored the effect on our results of the cohesion of the 163 damaged material (referred to here as  $Y_i$  for ice and  $Y_s$  rocks), which represents 164 the minimum zero-pressure shear strength of cold material (strength is reduced 165 to zero at the melt temperature). The minimum strength values considered in our models range between 10-500 kPa for ice and  $100-10^4$  kPa for silicate 167 material. The Tillotson EoS for ice is severely limited in its applicability for hypervelocity impact; it includes no solid state or liquid phase changes. However, 169 as we limit here our analysis to low velocity encounters (240  $< v_{imp} < 2400$  $m s^{-1}$ ), thought to be dominant at the end of the accretion, as shown in our 171 simulations, no significant ice melting occurs and the use of Tillotson EoS is a reasonable approximation. We also used the Tillotson EoS for the liquid water. 173

174 175

Material weakening during impact may also be achieved by acoustic fluidiza-175 tion and/or thermal softening (Melosh and Ivanov, 1999), the latter of which is 176 especially efficient for large-scale events (Potter et al., 2012). Our simulations 177 including acoustic fluidization that assumed typical block-model parameters fa-178 vored in other works showed no significant effect on simulation results (see also 179 discussion section). Hence, for simplicity and to reduce the number of free pa-180 rameters, we chose to neglect acoustic fluidization. We do, however, include the effect of temperature on shear strength using the temperature-strength relation-182 ship proposed by Ohnaka (1995) and described by Collins et al. (2004) and we 183 set the thermal softening coefficient in this expression to 1.2 as suggested by 184 Bray et al. (2008). Since we consider the thermal softening during the impact, the thermal structure of Enceladus before the impact is probably a key parame-186

ter governing the post-impact state. However, the early temperature profile for 187 such a small body is poorly constrained. Accretionary models seem to favour 188 a cold accretion with inner temperatures close to the equilibrium temperature 189 (Schubert et al., 1981; Monteux et al., 2014). To test the influence of the initial 190 thermal conditions, we consider three different pre-impact temperature profiles 191 for the impacted moon: constant temperature, conductive profile, two-layered 192 advective profile. The impactor is assumed to have a constant temperature with 193 T = 100 K.194

195

Owing to the axisymmetric geometry of iSALE2D, we consider only head-on 196 collisions (impact angle of 90° to the target tangent plane). The role of impact angle is left to future studies. To limit computation time, a 1-to-2 km spatial 198 resolution is used, which is sufficient to describe the deflection of the rock core surface. The gravity is calculated from the density structure. For the largest 200 and fastest impacts, we use iSALE2D's self-gravity gravity model (Collins et al., 201 2011) to correctly assess the gravity field as the body is strongly deformed and 202 the center of mass of the target moves upon the collision. As this self-gravity 203 model is expensive in terms of computational time, we limit our post impact 204 monitoring to the time needed to deform the rocky core (i.e. we consider that 205 the fall-back of icy material and the icy-mantle slumping has only a very minor 206 effect on the morphology of the rocky core). For all the impacts characterized 207 here, this corresponds to the first hour after the impact. 208

209

#### 210 3. Numerical results

#### 3.1. Non-porous models

Fig. 1 shows three characteristic simulations:  $(v_{imp} = 10v_{esc}, R_{imp} = 25)$ 212 km),  $(v_{imp} = 10v_{esc}, R_{imp} = 75 \text{ km})$  and  $(v_{imp} = v_{esc}, R_{imp} = 75 \text{ km})$ . After 213 such events, a large volume of Enceladus' mantle is displaced or escapes the 214 orbit of the icy moon. To get a quantitative measure of deformation induced 215 by the impact event, we monitor the plastic strain experienced by the impacted 216 material. In particular, we calculate the total plastic strain which is the accumu-217 lated sum of plastic shear deformation, regardless of the sense of shear (Collins 218 et al., 2004). As represented in Fig. 1, the icy material is highly disturbed by the impact and most of the plastic deformation occurs in this layer. For 220 the largest impact velocities (Fig. 1, left and middle), deformation also occurs 221 at the top of the rocky core and leads to the formation of a depression. The 222 material removed from the depression is displaced in a very small uplift of the core, surrounding the depression. 224

225

For small impact velocities (Fig. 1, right), the icy mantle is also highly deformed but the impactor's rocky core is trapped within the ice layer. In this low-velocity case, the deformation of the target's core and the impact melt production are minor but the surrounding ice is warmed up. Hence, over a longer time scale governed by a Stokes' flow, the impactor's core gently spreads over the surface of the pre-existing rocky core favoring the formation of successive fragmented silicate layers (*Roberts*, 2015). Depending on the impactor size and impact velocities, our simulations show that core merging occurs into three distinct regimes (Fig. 2):

235 (1) For small impactors and impact velocities close to  $\sim v_{esc}$ , the impactor's core is simply buried within Enceladus' icy mantle at a depth that scales with

the penetration depth p (Orphal et al., 1980; Murr et al., 1998):

$$p/R_{imp} = Av_{imp}^{2/3} \tag{2}$$

where A is a function of the bulk sound velocity, the geometry and density difference between the impactor and the target.

(2) For higher impact velocities or larger impactors, the kinetic energy increases and hence penetration of the impactor's core through the target ice man-241 tle is facilitated. When the impactor penetration depth, p (Eq.2), exceeds the ice-mantle thickness,  $\delta_m$ , the impactor induces a deflection of the core bound-243 ary (Fig. 2), the amplitude of which depends on the impactor energy remaining 244 after crossing the ice mantle. For  $p \sim \delta_m$  or slightly larger, the impactor core spreads above the target's core (leading to a positive core-topography anomaly 246 defined as the difference of post- and pre-impact core radii below the impact 247 site). (3) However, if more energy is available,  $p > \delta_m$  and the core is strongly 248 deformed, possibly leading to severe deformation of the satellite, as illustrated in Fig. 2 for impactors larger than 75 km and/or impact velocities  $\geq 10v_{esc}$ . It 250 has to be noted that, as we limit our post impact monitoring to one hour, for the most energetic impact cases with large impact velocities ( $\geq 6$  km/s) and 252 large impactor radii ( $\geq 75$  km) the rocky material excavated from Enceladus' 253 core and orbiting around the moon is still moving with significant velocity at 254 the end of the simulation. 255

256

The thermal softening is an efficient process for large-scale events (*Potter* et al., 2012). This process is strongly dependent on the pre-impact temperature field that is unfortunately poorly constrained. To test the influence of the pre-impact thermal state, we consider three different pre-impact temperature profiles for the impacted moon (Fig. 3): constant temperature (with

 $T \sim 100K$ ), conductive profile (with a temperature gradient value of 1 K/km), two-layered convective profile (with a core temperature of 450 K and a mantle temperature of 250 K). As illustrated in Fig. 3, a hotter temperature profile 264 in the icy shell strongly enhances the ice flow back and the refill of the core 265 depression. One hour after the impact, a large cavity remains open in the icy 266 mantle for the constant and cold temperature case. For the two-layered convec-267 tive case where the mantle temperature is close to the melting temperature of ice, the icy mantle rapidly flows back leading to a huge jet of ice at the impact 269 site. However, even if considering three pre-impact thermal states significantly 270 modifies the post-impact dynamics of the icy mantle, this only weakly affects 271 the depth of the depression within the rocky core that ranges between 12 an 15 km (Fig. 3). Hence, in the following, we consider models with a constant 273 pre-impact temperature field.

### 3.2. Influence of ice and rock porosity

The porosity of the material involved during the impact is known to be a 276 key factor in both the fragmentation and disruption of the impactor and the 277 target (Jutzi et al., 2008, 2009), and therefore it may play a role in our results. Enceladus is believed to contain a high degree of porosity, as are many other 279 small bodies in the different populations of asteroids and comets (e.g. Lindsay et al., 2015). To explain the long-wavelength topography of Enceladus, recent 281 models also invoke porosity values ranging between 20 to 30 % within the icy 282 mantle of Enceladus (Besserer et al., 2013). We monitored the rocky core defor-283 mation as a function of the icy mantle porosity with porosities ranging between 0 and 20%. Similar to the simulations with different initial thermal conditions (Fig. 3), the dynamics of post-impact ice flow in the the deep cavity depends 286 significantly on the porosity, as it affects the ice mechanical properties (Fig. 4). 287 When the ice porosity equals 20% and because the compacted ice is thermally 288

softened, the icy material (which is heated by impact to temperatures up to 250 K) re-fills the impact induced cavity in less than one hour.

291

Nevertheless, as illustrated in Fig. 5, the effect of the icy mantle porosity on 292 the post-impact core morphology is rather small, at least for initial porosities 293 ranging from 0 to 20% and for impact parameters leading to moderate core 294 deformation ( $v_{imp} = 10v_{esc}$  and  $R_{imp} = 25$  km). Fig. 6 shows the depth of the impact-induced core depression as a function of the mantle porosity. According 296 to this figure, the depth of the depression ranges between 8 and 13 km. As mentioned earlier (see Fig. 4), the major influence of the mantle porosity is 298 its ability to flow back and refill the core depression. As the impacted ice is severely deformed and compacted during the shockwave propagation, the im-300 pact will increase locally the porosity and the temperature of the icy mantle below the impact site. 302

303

Fig. 6 and Fig. 7 show that the influence of core porosity on core defor-304 mation is larger than the corresponding influence of mantle porosity. Indeed, 305 increasing the porosity of the core from 0 to 50 % (and thus increasing its radius 306 from 160 to 200) increases the maximum depth of the depression caused by the 307 impact from  $\sim 13$  km to  $\sim 31.5$  km. To explain this feature, two effects shall be invoked. The first one is that increasing the rocky core porosity increases 309 its size to maintain its mass. Hence, the top of the rocky core is closer to the 310 surface and the impactor penetration depth needed to deform the rocky core 311 is reduced accordingly. The second one is that porosity can enhance the rocky 312 core deformation because the core material is less dense and easier to compact. 313 To decipher between these two effects we ran a non-consistent model with a 314 non-porous 200 km rocky core radius surrounded by a 50 km thick icy mantle 315

(Fig. 8, first column). At the end of this model, the depression depth is 18.5 316 km (compared to 31.5 km when the rocky core porosity is 50% and to 13 km 317 when the rocky core has a radius of 160 km) meaning that both increasing the 318 core size and the porosity favour deeper impact-induced depressions. This also 319 suggests that density/compaction has a greater influence than core radius on 320 the depth of the impact-induced core depression. We also ran a model with a 321 50% porosity 160 km rocky core radius (Fig. 6) where the obtained depression 322 depth is 15 km (close to value obtained in the non-porous case). In this non-323 consistent case, a 8 km-thick ice block is trapped between the impactor and the target's core that prevents the formation of a deeper cavity. We should, 325 however, keep in mind that in our simulations, we consider void porosity, while in reality pores should be filled by liquid water or water ice, which would affect 327 compaction. The results presented here should be considered as an estimation of the maximal effect associated to impact-induced porosity compaction. 329

330

#### 3.3. Influence of minimum strength values and water ocean

In all the models described above, the minimum strength values were set to 332  $Y_i = 500$  kPa for ice and  $Y_s = 10$  MPa for silicate material. These values repre-333 sent the upper range of the plausible values since recent estimates of the strength of the surface of comet Tempel-1 obtained minima strength values in the order 335 of 1-10 kPa (Richardson and Melosh, 2013). For the minimum strength of the rocky mantle, this value is also likely to range between the strength of the lunar 337 soil (1 kPa) to the strength of the terrestrial soil (< 100 kPa) (Mitchell et al., 338 1972; Lambe and Whitman, 1979). We have tested the influence of these two 339 parameters using lower values,  $Y_i = 10$  kPa and  $Y_s = 100$  kPa. As illustrated 340 in Fig. 9 (second column) (called "highly deformable"), decreasing the min-341 imum strength of both the ice and the rocky materials tends to increase the 342

deformability of the rock core leading to both a deeper and wider depression.
Ultimately, for a 200 km radius rocky core with 50% porosity (Fig. 9, second columns), the depth of the depression can reach 54.5 km. Here again, the conditions in term of porosity and strength are rather extreme, and the objectives of this simulation are to illustrate the maximal depression depth that could be generated by a large impact on Enceladus.

349

Fig. 8 (third and fourth columns) and 9 (third column) shows that the pres-350 ence of a deep water ocean (considered as an inviscid fluid with a density of 910 351 kg/m<sup>3</sup>) above the rocky core tends to reduce the impact-induced deflection of 352 the core surface. Liquid water and water ice have comparable compressibility, water being slightly more compressible. The main difference concerns their re-354 sistance to shear. Liquid water has no strength (and is considered a completely inviscid material in the simulation), while ice has some strength. In the presence 356 of liquid water, there is complete mechanical decoupling of shear deformation 357 between the water and the core, whereas in the latter case shear stresses exist at the ice-core boundary. In the presence of the water ocean, the lateral extent of 359 the morphology anomaly as well as its depth are smaller than without an ocean. 360 Indeed, for  $R_{core} = 160$  km, the depth of the impact induced cavity decreases 361 from 13 km without an ocean to 3.5 km with an ocean. For  $R_{core} = 200$  km 362 and  $\phi = 50\%$ , the depth of the impact induced cavity decreases from 31.5 km 363 without an ocean to 22.5 km with an ocean. This tends to illustrate that it is easier to enhance post-impact negative topography anomalies in the absence of 365 water ocean. Including a thick subsurface water ocean has the opposite effect of increasing the impact velocity or the impactor size, because it concentrates 367 deformation in the ice mantle above, decoupling it from the rocky core below. On the other hand, the presence of the ocean seems to enhance the plastic strain 369

in the deepest part of the core (Fig. 8, third and fourth columns). In parallel to compaction, impact-induced fracturing is likely to generate a porosity increase (via the dilatancy process) (*Collins*, 2014) that could in return favour fluid circulation within the deformed rocky core.

374

#### <sup>75</sup> 4. Discussion and Conclusion

In order to investigate the morphological consequences of collisions between 376 differentiated impactors and Enceladus, we performed numerical impact simula-377 tions for impactor radii and velocities ranging between 10% to 40% Enceladus' radius and 1 to 10 times Enceladus' escape velocity (0.24 to 2.4 km/s), and for 379 various assumptions for the structure and mechanical properties of Enceladus' 380 interior. Our results showed that the dynamical response of the icy mantle to the impact is strongly dependent on the assumed thermo-mechanical properties 382 for the ice. However, the icy mantle response has minor effects on the impact-383 induced deformation of the rock core. Only the presence of an internal ocean 384 between the icy mantle and the rock core can significantly limit the rock core deformation. 386

387

Our simulations showed that the main controlling parameters for the postimpact shape of Enceladus' rock core are the impactor radius and velocity. We
have identified three regimes: (1) For low energy impacts ( $\leq 1.5 - 2 \times 10^{23}$  J),
the impactors do not pass completely through the icy mantle and the core surface remains unmodified. The rock core of the impactors are deformed by the
impact events, but remains trapped within the icy mantle. The impactor core
embedded in the icy mantle would then progressively sink and spread, leading
to a positive core topographic anomaly. (2) For more energetic impacts, the

impactors completely penetrate though the icy mantle and hit the core surface. The impact leads to a negative core topography surrounded by a positive anomaly of smaller amplitude. The depth and lateral extent of the excavated area is mostly determined by the impactor radius and velocity. The shape of the excavated area can be significantly enhanced for high core porosity and very 400 low material strengths, but its amplitude and extent remain primarily deter-401 mined by the impactor parameters. In this regime, accounting for the acoustic 402 fluidization does not change the final core morphology (not shown here). (3) 403 For even more energetic impacts, the core is very strongly deformed, which does not appear to be compatible with Enceladus' core morphology (see Fig. 2). 405 Our simulations of these events do not follow the full evolution of the impact scenario so we cannot predict the final core structure; however, it is likely that 407 some of these events lead to full body disruption and that, in non-disruptive impacts, acoustic fluidization may contribute to the final shape of the rocky 409 core and would therefore need to be included to analyze possible outcomes. 410

411

For impact velocities higher than 2.4 km.s<sup>-1</sup>( $10 \times v_{esc}$ ), moderate deforma-412 tion of the core is possible only for impactors smaller than 25 km. During the 413 Late Heavy Bombardment, high-velocity collisions with impactors exceeding 20 414 km is likely and therefore, as recently highlighted by Movshovitz et al. (2015), 415 full disruption and re-accretion of the satellite may have occurred possibly sev-416 eral times during this period. This implies that any large impact leaving a 417 long-wavelength signature on the core shape should have taken place after the 418 Late Heavy Bombardement. This also requires relatively low velocity impacts, 419 and therefore encounter with planetocentric bodies rather than with heliocen-420 tric bodies. Alternatively, as proposed by Charnoz et al. (2011), Enceladus may have formed late during the history of the Saturn system, thus limiting the risk 422

of full disruption. Following the model of *Charnoz et al.* (2011), Enceladus may have accreted from a swarm of differentiated embryos emerging from the outer edge of a massive ring system. In such a model, multiple low velocity collisions between decametric differentiated impactors and a growing Enceladus are expected. The irregular core shape of Enceladus, as constrained from Cassini gravity and topography data (*McKinnon*, 2013; *Lefèvre et al.*, 2015), may constitute a record of this accretional process.

430

Various processes will probably alter the core topography after an impact 431 event, so that the amplitude of core deflection predicted in our simulations 432 should be considered as an upper limit. Rock fragments would be likely transported by the ice flow back to the impact cavity, filling partly the impact-induced 434 depression. Even if the core is relatively cold, topography relaxation may occur to some extent, especially for low-strength rock material. Prolonged water inter-436 actions may also partly erode the topography and again reduce the topography 437 anomaly. Detailed modelling of the subsequent topography evolution is beyond 438 the scope of the present study, and will require future modeling effort. The 439 2D nature of our simulations also optimizes the amplitude of impact-induced 440 core deflection as only head-on collisions can be considered. It is known that 441 impact angle affects the strength and distribution of the shock wave generated 442 in the impact and therefore the perturbed region (e.g. Pierazzo and Melosh, 443 2000). For more oblique impacts, the impactor kinetic energy will be more efficiently transferred to the icy mantle, leading to a more efficient deformation 445 of the icy mantle and a larger amount of escaping materials (e.g. Korycansky and Zahnle, 2011). The volume of icy mantle affected by the impact, which is already large for head-on collisions as shown with our 2D simulations, will be further increased. Another limitation of our modelling approach is the as-449

sumption regarding the mechanical properties of the rock core. We considered 450 dunite with various degree of void porosity as representative of the rock core 451 composition, since a relatively well-defined equation of state exists for this ma-452 terial (Davison et al., 2010). Based on the interpretation of the Cassini gravity data, which suggest a low density core ( $2400 \text{ kg.m}^{-3}$ ,  $Iess\ et\ al.\ (2014)$ ), the 454 rock core may contain a significant fraction of highly hydrated minerals, as well 455 as free water or/and ice in rock pores. Currently, we are not able to consider 456 a mixture of ice and rocks for both the impactor's core and the target's core. 457 However, to estimate an upper limit of the deformation, we have performed a 458 run corresponding to our classical impact model ( $v_{imp} = 10v_{esc}$  and  $R_{imp} = 25$ 459 km) with 100% ice-filled pores (i.e. a core made of pure ice). In this unrealis-460 tic case (not shown here), the impactor's core is eventually buried at a depth 461 of  $\sim 170$  km (i.e. 80 km below the core-mantle boundary) which is far larger than the depth of the depression ( $\sim 30 \text{ km}$ ) obtained with a 50% porous rocky 463 core. This limitation also stands for the structure of the impactor's core that 464 is likely to have remained undifferentiated in the context of an early formation. 465 To estimate the influence of the impactor's degree of differentiation, we have 466 also considered the  $v_{imp} = 10v_{esc}$  case with a 25 km radius impactor made of 467 pure ice and an impactor made of pure dunite. In the first case, the impact 468 induces a flattening of  $\sim 0.4$  km at the core's surface below the impact site 469 (see Fig. 6). In the second case, the impact induces a flattening of  $\sim 23.2$  km. 470 This result, even if performed for an unrealistic water ice content, suggests the 471 ice/rock ratio in the core may play a strong influence on the response of the 472 core to large impacts. This suggests that the results presented here should be considered valid only for differentiated interior models with rock-dominated core 474 and a relatively small porosity content (<10-20%). Future works are required constrain more precisely the effect of hydrated minerals and mixture with high 476

ice-water/rock ratio in the interior.

478

Large impacts are likely to modify the ice/rock ratio by eroding significantly 479 the shallower part of the impacted moon. Our results show that vertical impacts with  $v_{imp} > 6v_{esc}$  and  $R_{imp} > 75$  km, can erode up to half the ice volume 481 from the impacted body (Fig. 1, second column). Several factors such as a hot, 482 porous pre-impact mantle and the presence of a deep water ocean increase the ability of the icy mantle to deform. Hence, these parameters are also likely to influence the post-impact ice/rock ratio by decreasing the fraction of ice in the post-impact moon. The impact angle is another key parameter that governs 486 the fraction of escaped material (e.g. Korycansky and Zahnle, 2011). However, to limit the computational time and as we have restricted our study to vertical 488 impacts, monitoring the long-term evolution of the ice/rock ratio is beyond the scope of our study. 490

491

Despite the limitations, the simulations we performed highlight the crucial 492 role played by impacts on the evolution of Enceladus. Besides explaining the 493 irregular shape of the core, impacts also provide efficient mechanisms to en-494 hance thermo-chemical exchanges between the deep interior and the surface. 495 For models with an internal water ocean, we can see that a large volume of the ocean is temporarily exposed to the surface, thus potentially releasing a large 497 fraction of volatile initially stored dissolved in the ocean. Large impacts cause a strong damage of the ice on a very large portion of the icy mantle, which 499 will likely have consequences on the subsequent convective mantle dynamics 500 and interaction with the fractured surface. These also lead to a large plastic 501 strain in the rock core underneath the impact site, which may enhance macro-502 porosity. This would promote fluid circulation throughout a large fraction of 503

the core, favoring serpentinization processes (Malamud and Prialnik, 2013) and hydrothermal activities (e.g. Hsu et al., 2015). Further modeling efforts will be needed to understand the consequences of such impact events on the long-term evolution of Enceladus. Lastly, the effects of large impacts are not confined to Enceladus. Similar effects are very likely on the other moons of Saturn as well as on other planetary objects, such as Ceres (Davison et al., 2015; Ivanov, 2015, e.g.) and Pluto (Bray and Schenk, 2015, e.g.) for which impact bombardment has probably played a key role in their evolution.

## 512 513

#### Acknowledgements

- J. Monteux was funded by Agence Nationale de la Recherche (Accretis decision no. ANR-10-PDOC-001-01). The research leading to these results has received funding from the European Research Council under the European Community's Seventh Framework Programme (FP7/2007- 2013 Grant Agreement no. 259285). We gratefully acknowledge the developers of iSALE, including Kai Wünnemann, Boris Ivanov, Jay Melosh, and Dirk Elbeshausen. We also thank Katarina Miljkovich and Tom Davison for useful discussions.
- Amsden, A. A., H. M. Ruppel, and C. W. Hirt (1980), SALE: Simplified ALE

  Computer Program for Fluid Flow at All Speeds, *Tech. Rep. LA-8095*, *Los Alamos Natl. Lab.*, *Los Alamos*, *N. M.*
- Asphaug, E. (2010), Similar-sized collisions and the diversity of planets, *Chemie der Erde / Geochemistry*, 70, 199–219, doi:10.1016/j.chemer.2010.01.004.
- Asphaug, E., and A. Reufer (2013), Late origin of the Saturn system, *Icarus*, 223, 544–565, doi:10.1016/j.icarus.2012.12.009.
- Benz, W., and E. Asphaug (1999), Catastrophic Disruptions Revisited, *Icarus*,
   142, 5–20, doi:10.1006/icar.1999.6204.

- Benz, W., A. G. W. Cameron, and H. J. Melosh (1989), The origin of the moon
- and the single impact hypothesis. III, *Icarus*, 81, 113–131, doi:10.1016/0019-
- 1035(89)90129-2.
- Besserer, J., F. Nimmo, J. H. Roberts, and R. T. Pappalardo (2013),
- Convection-driven compaction as a possible origin of Enceladus's long wave-
- length topography, Journal of Geophysical Research (Planets), 118, 908–915,
- doi:10.1002/jgre.20079.
- Bray, V. J., and P. M. Schenk (2015), Pristine impact crater morphology
- on Pluto Expectations for New Horizons, Icarus, 246, 156–164, doi:
- 10.1016/j.icarus.2014.05.005.
- Bray, V. J., G. S. Collins, J. V. Morgan, and P. M. Schenk (2008), The effect of
- target properties on crater morphology: Comparison of central peak craters
- on the Moon and Ganymede, Meteoritics and Planetary Science, 43, 1979—
- 1992, doi:10.1111/j.1945-5100.2008.tb00656.x.
- Behounková, M., G. Tobie, G. Choblet, and O. Cadek (2010), Coupling man-
- tle convection and tidal dissipation: Applications to Enceladus and Earth-
- like planets, Journal of Geophysical Research (Planets), 115, E09011, doi:
- 10.1029/2009JE003564.
- Charnoz, S., A. Crida, J. C. Castillo-Rogez, V. Lainey, L. Dones, Ö. Karatekin,
- G. Tobie, S. Mathis, C. Le Poncin-Lafitte, and J. Salmon (2011), Accretion
- of Saturn's mid-sized moons during the viscous spreading of young massive
- rings: Solving the paradox of silicate-poor rings versus silicate-rich moons,
- Icarus, 216, 535-550, doi:10.1016/j.icarus.2011.09.017.
- Collins, G. C., and J. C. Goodman (2007), Enceladus' south polar sea, *Icarus*,
- 189, 72–82, doi:10.1016/j.icarus.2007.01.010.

- Collins, G. S. (2014), Numerical simulations of impact crater formation with
- dilatancy, J. Geophys. Res. Planets, 119, 1–20, doi:10.1002/2014JE004708.
- <sup>557</sup> Collins, G. S., H. J. Melosh, and B. A. Ivanov (2004), Modeling damage and
- deformation in impact simulations, Meteoritics and Planetary Science, 39,
- 217–231, doi:10.1111/j.1945-5100.2004.tb00337.x.
- <sup>560</sup> Collins, G. S., T. M. Davison, and F. J. Ciesla (2011), Numerical Simulations
- of Sub-Catastrophic Porous Planetesimal Collisions, in Lunar and Planetary
- Science Conference, Lunar and Planetary Science Conference, vol. 42, p. 1933.
- <sup>563</sup> Collins, G. S., H. J. Melosh, and K. Wünnemann (2013), Improvements to the
- $\epsilon-\alpha$  Porous Compaction Model for Simulating Impacts into High-Porosity
- Solar System Objects, Int. J. Impact Eng., 38, 434–439.
- Davison, T. M., G. S. Collins, and F. J. Ciesla (2010), Numerical mod-
- elling of heating in porous planetesimal collisions, *Icarus*, 208, 468–481, doi:
- 10.1016/j.icarus.2010.01.034.
- Davison, T. M., G. S. Collins, D. P. O'Brien, F. J. Ciesla, P. A. Bland, and B. J.
- Travis (2015), Impact Bombardment of Ceres, in Lunar and Planetary Science
- Conference, Lunar and Planetary Science Conference, vol. 46, p. 2116.
- Dwyer, C. A., F. Nimmo, M. Ogihara, and S. Ida (2013), The influence of im-
- perfect accretion and radial mixing on ice:rock ratios in the Galilean satellites,
- *Icarus*, 225, 390–402, doi:10.1016/j.icarus.2013.03.025.
- Giese, B., R. Wagner, H. Hussmann, G. Neukum, J. Perry, P. Helfenstein,
- and P. C. Thomas (2008), Enceladus: An estimate of heat flux and litho-
- spheric thickness from flexurally supported topography, Geophys. Res. Lett.,
- *35*, L24204, doi:10.1029/2008GL036149.

- Hansen, C. J., L. Esposito, A. I. F. Stewart, J. Colwell, A. Hendrix, W. Pryor,
- D. Shemansky, and R. West (2006), Enceladus' Water Vapor Plume, Science,
- 311, 1422–1425, doi:10.1126/science.1121254.
- Hsu, H.-W., F. Postberg, Y. Sekine, T. Shibuya, S. Kempf, M. Horányi,
- A. Juhász, N. Altobelli, K. Suzuki, Y. Masaki, T. Kuwatani, S. Tachibana,
- S.-I. Sirono, G. Moragas-Klostermeyer, and R. Srama (2015), Ongo-
- ing hydrothermal activities within Enceladus, Nature, 519, 207–210, doi:
- 10.1038/nature14262.
- Iess, L., D. J. Stevenson, M. Parisi, D. Hemingway, R. A. Jacobson, J. I. Lunine,
- F. Nimmo, J. W. Armstrong, S. W. Asmar, M. Ducci, and P. Tortora (2014),
- The Gravity Field and Interior Structure of Enceladus, Science, 344, 78–80,
- doi:10.1126/science.1250551.
- <sup>591</sup> Ivanov, B. A. (2015), Ceres: Possible Records of Giant Impacts, in Lunar
- and Planetary Science Conference, Lunar and Planetary Science Conference,
- vol. 46, p. 1077.
- Ivanov, B. A., D. Deniem, and G. Neukum (1997), Implementation of Dynamic
- 555 Strength Models into 2D Hydrocodes: Applications for Atmospheric Breakup
- and Impact Cratering, Int. J. Impact Eng., 20, 411–430.
- Jutzi, M., W. Benz, and P. Michel (2008), Numerical simulations of impacts
- involving porous bodies. I. Implementing sub-resolution porosity in a 3D SPH
- hydrocode, *Icarus*, 198, 242–255, doi:10.1016/j.icarus.2008.06.013.
- Jutzi, M., P. Michel, K. Hiraoka, A. M. Nakamura, and W. Benz (2009), Numer-
- ical simulations of impacts involving porous bodies. II. Comparison with lab-
- oratory experiments, *Icarus*, 201, 802–813, doi:10.1016/j.icarus.2009.01.018.

- $_{\mbox{\scriptsize 603}}$  Korycansky, D. G., and K. J. Zahnle (2011), Titan impacts and escape,  $\it Icarus,$
- 211, 707–721, doi:10.1016/j.icarus.2010.09.013.
- Lambe, T., and R. Whitman (1979), Soil mechanics, SI version, Series in soil
- engineering, Wiley.
- Lefèvre, A., G. Tobie, G. Choblet, O. Cadek, G. Mitri, M. Massé, and M. Be-
- hounkova (2015), Enceladus' internal ocean constrained from Cassini gravity
- and topography data, in European Planetary Science Conference.
- Lindsay, S. S., F. Marchis, J. P. Emery, J. E. Enriquez, and M. Assafin
- 611 (2015), Composition, mineralogy, and porosity of multiple asteroid sys-
- tems from visible and near-infrared spectral data, Icarus, 247, 53–70, doi:
- 10.1016/j.icarus.2014.08.040.
- Malamud, U., and D. Prialnik (2013), Modeling serpentinization: Applied
- to the early evolution of Enceladus and Mimas, *Icarus*, 225, 763–774, doi:
- 10.1016/j.icarus.2013.04.024.
- McKinnon, W. B. (2013), The shape of Enceladus as explained by an irreg-
- ular core: Implications for gravity, libration, and survival of its subsur-
- face ocean, Journal of Geophysical Research (Planets), 118, 1775–1788, doi:
- 10.1002/jgre.20122.
- 621 Melosh, H. J., and B. A. Ivanov (1999), Impact Crater Collapse,
- Annual Review of Earth and Planetary Sciences, 27, 385-415, doi:
- 10.1146/annurev.earth.27.1.385.
- Melosh, H. J., E. V. Ryan, and E. Asphaug (1992), Dynamic fragmentation in
- impacts Hydrocode simulation of laboratory impacts, J. Geophys. Res., 97,
- 14,735, doi:10.1029/92JE01632.

- 627 Mitchell, J. K., W. N. Houston, R. F. Scott, N. C. Costes, W. D. Carrier, III, and
- L. G. Bromwell (1972), Mechanical properties of lunar soil: Density, poros-
- ity, cohesion and angle of internal friction, in Lunar and Planetary Science
- 650 Conference Proceedings, Lunar and Planetary Science Conference Proceed-
- ings, vol. 3, edited by A. E. Metzger, J. I. Trombka, L. E. Peterson, R. C.
- Reedy, and J. R. Arnold, p. 3235.
- Monteux, J., G. Tobie, G. Choblet, and M. Le Feuvre (2014), Can
- large icy moons accrete undifferentiated?, Icarus, 237, 377–387, doi:
- 10.1016/j.icarus.2014.04.041.
- Movshovitz, N., F. Nimmo, D. G. Korycansky, E. Asphaug, and J. M. Owen
- (2015), Disruption and reaccretion of midsized moons during an outer solar
- system Late Heavy Bombardment, Geophys. Res. Lett., 42, 256–263, doi:
- 10.1002/2014GL062133.
- 640 Murr, L., S. A. Quinones, E. F. T, A. Ayala, O. L. Valerio, F. Horz, and
- R. Bernhard (1998), The low-velocity-to-hypervelocity penetration transition
- for impact craters in metal targets, Materials Science and Engineering, 256,
- 643 166–182.
- Neish, C. D., and R. D. Lorenz (2012), Titan's global crater population: A new
- assessment, Planet. Space Sci., 60, 26–33, doi:10.1016/j.pss.2011.02.016.
- Nimmo, F., J. R. Spencer, R. T. Pappalardo, and M. E. Mullen (2007), Shear
- heating as the origin of the plumes and heat flux on Enceladus, Nature, 447,
- 289–291, doi:10.1038/nature05783.
- Ohnaka, M. (1995), A shear failure strength law of rock in the brittle-plastic
- transition regime, Geophys. Res. Lett., 22, 25-28, doi: 10.1029/94 GL 02791.
- of Orphal, D. L., W. F. Borden, S. A. Larson, and P. H. Schultz (1980), Impact

- melt generation and transport, in Lunar and Planetary Science Conference
- Proceedings, Lunar and Planetary Science Conference Proceedings, vol. 11,
- edited by S. A. Bedini, pp. 2309–2323.
- Pierazzo, E., and H. J. Melosh (2000), Melt Production in Oblique Impacts,
- 656 Icarus, 145, 252–261, doi:10.1006/icar.1999.6332.
- Porco, C. C., P. Helfenstein, P. C. Thomas, A. P. Ingersoll, J. Wisdom,
- R. West, G. Neukum, T. Denk, R. Wagner, T. Roatsch, S. Kieffer, E. Turtle,
- A. McEwen, T. V. Johnson, J. Rathbun, J. Veverka, D. Wilson, J. Perry,
- J. Spitale, A. Brahic, J. A. Burns, A. D. Del Genio, L. Dones, C. D. Murray,
- and S. Squyres (2006), Cassini Observes the Active South Pole of Enceladus,
- Science, 311, 1393–1401, doi:10.1126/science.1123013.
- Potter, R. W. K., G. S. Collins, W. S. Kiefer, P. J. McGovern, and D. A. Kring
- (2012), Constraining the size of the South Pole-Aitken basin impact, *Icarus*,
- 220, 730–743, doi:10.1016/j.icarus.2012.05.032.
- Richardson, J. E., and J. H. Melosh (2013), An examination of the Deep
- Impact collision site on Comet Tempel 1 via Stardust-NExT: Placing fur-
- ther constraints on cometary surface properties, *Icarus*, 222, 492–501, doi:
- 10.1016/j.icarus.2012.04.019.
- Roberts, J. H. (2015), The fluffy core of Enceladus, Icarus, 258, 54-66, doi:
- 10.1016/j.icarus.2015.05.033.
- Schenk, P. (2011), Geology of Mimas?, in Lunar and Planetary Science Confer-
- ence, Lunar and Planetary Inst. Technical Report, vol. 42, p. 2729.
- Schenk, P., D. P. O'Brien, S. Marchi, R. Gaskell, F. Preusker, T. Roatsch,
- R. Jaumann, D. Buczkowski, T. McCord, H. Y. McSween, D. Williams,

- A. Yingst, C. Raymond, and C. Russell (2012), The Geologically Re-
- cent Giant Impact Basins at Vesta South Pole, Science, 336, 694-, doi:
- 678 10.1126/science.1223272.
- Schenk, P. M., and W. B. McKinnon (2009), One-hundred-km-scale basins on
- Enceladus: Evidence for an active ice shell, Geophys. Res. Lett., 36, L16202,
- doi:10.1029/2009GL039916.
- Schubert, G., D. J. Stevenson, and K. Ellsworth (1981), Internal structures of
- the Galilean satellites, Icarus, 47, 46-59, doi:10.1016/0019-1035(81)90090-7.
- Schubert, G., J. D. Anderson, B. J. Travis, and J. Palguta (2007), Enceladus:
- Present internal structure and differentiation by early and long-term radio-
- genic heating, *Icarus*, 188, 345–355, doi:10.1016/j.icarus.2006.12.012.
- Showman, A. P., L. Han, and W. B. Hubbard (2013), The effect of an asym-
- metric core on convection in Enceladus' ice shell: Implications for south
- polar tectonics and heat flux, Geophys. Res. Lett., 40, 5610-5614, doi:
- 10.1002/2013GL057149.
- Spencer, J. R., and F. Nimmo (2013), Enceladus: An Active Ice World in the
- Saturn System, Annual Review of Earth and Planetary Sciences, 41, 693–717,
- doi:10.1146/annurev-earth-050212-124025.
- Spencer, J. R., J. C. Pearl, M. Segura, F. M. Flasar, A. Mamoutkine, P. Romani,
- B. J. Buratti, A. R. Hendrix, L. J. Spilker, and R. M. C. Lopes (2006), Cassini
- Encounters Enceladus: Background and the Discovery of a South Polar Hot
- Spot, Science, 311, 1401–1405, doi:10.1126/science.1121661.
- Thomas, P. C., J. A. Burns, P. Helfenstein, S. Squyres, J. Veverka, C. Porco,
- E. P. Turtle, A. McEwen, T. Denk, B. Giese, T. Roatsch, T. V. Johnson,

- and R. A. Jacobson (2007), Shapes of the saturnian icy satellites and their significance, *Icarus*, 190, 573–584, doi:10.1016/j.icarus.2007.03.012.
- Tobie, G., O. Cadek, and C. Sotin (2008), Solid tidal friction above a liquid
- water reservoir as the origin of the south pole hotspot on Enceladus, *Icarus*,
- 704 196, 642–652, doi:10.1016/j.icarus.2008.03.008.
- Waite, J. H., M. R. Combi, W.-H. Ip, T. E. Cravens, R. L. McNutt,
- W. Kasprzak, R. Yelle, J. Luhmann, H. Niemann, D. Gell, B. Magee,
- G. Fletcher, J. Lunine, and W.-L. Tseng (2006), Cassini Ion and Neutral
- Mass Spectrometer: Enceladus Plume Composition and Structure, Science,
- 311, 1419–1422, doi:10.1126/science.1121290.
- Wünnemann, K., G. S. Collins, and H. J. Melosh (2006), A strain-based
- porosity model for use in hydrocode simulations of impacts and implica-
- tions for transient crater growth in porous targets, Icarus, 180, 514–527,
- doi:10.1016/j.icarus.2005.10.013.

Table 1: Typical parameter values for numerical models  $\,$ 

Enceladus radius	R	250  km
Rocky core radius	$R_{core}$	$160\text{-}200~\mathrm{km}$
Icy mantle thickness	$\delta_m$	50-90  km
Surface gravity field	$g_0$	$0.113~\mathrm{m.s}^{-2}$
Escape velocity	$v_{esc}$	$240~\mathrm{m/s}$
Impactor radius	$R_{imp}$	$25\text{-}100~\mathrm{km}$
Impact velocity	$v_{imp}$	$240\text{-}2400~\mathrm{m/s}$
Mantle properties (Ice)		
Initial density	$ ho_i$	$820 \text{ kg.m}^{-3}$
Equation of state type		Tillotson
Poisson		0.33
Porosity		0  20%
Minimum strength	$Y_i$	10-500  kPa
Core properties (Dunite)		
Rocky core density	$ ho_s$	$3330 \text{ kg.m}^{-3}$
Equation of state type		ANEOS
Poisson		0.25
Porosity		0  50%
Minimum strength	$Y_s$	$100~\mathrm{kPa}\text{-}10~\mathrm{MPa}$

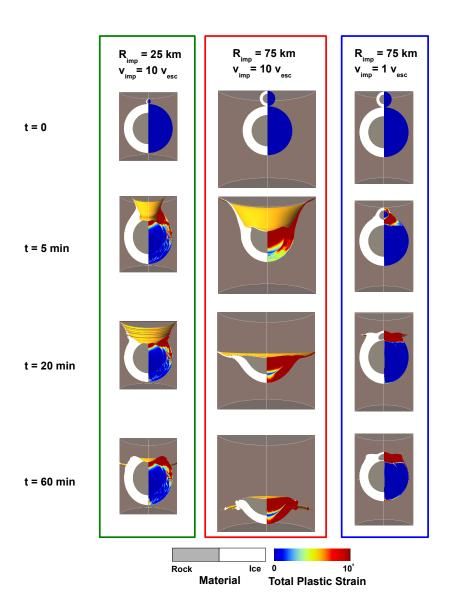


Figure 1: Material repartition (left column) and total plastic deformation (right column) as a function of time (from top to bottom) on Enceladus for 3 impact cases:  $(v_{imp}=10v_{esc}, R_{imp}=25 \text{ km})$  (left),  $(v_{imp}=10v_{esc}, R_{imp}=75 \text{ km})$  (centre) and  $(v_{imp}=v_{esc}, R_{imp}=75 \text{ km})$  (right). In these models, the grid resolution is 1 km in all directions. Here both the rocky core and the icy material are considered as nonporous materials.

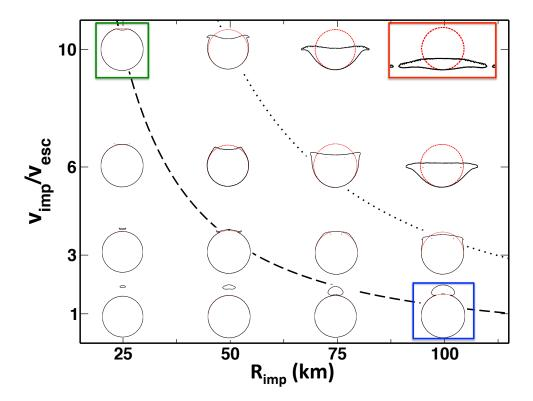


Figure 2: Rocky core morphology as a function of the impactor size and the impact velocity  $(v_{esc}=240~{\rm m/s})$ . In these models the porosity of the icy material is zero. For each morphology, the red circle represents the pre-impact spherical shape of the impacted core. The dashed black line represents Eq.2 with A=2. Above this critical theoretical line, the impact induced topography is positive. Below this critical theoretical line, the impact induced topography is positive. The dotted black line represents Eq.2 with A=1. Above this critical theoretical line, very highly deformed cores are formed and acoustic fluidization may contribute to their final shape. However the deformation is too large and probably not compatible with the Enceladus morphology. We limit our post impact monitoring to one hour which means that for large impact velocities ( $\geq 6~{\rm km/s}$ ) and large impactor radii ( $\geq 75~{\rm km}$ ) the rocky material excavated from Enceladus' core and orbiting around the moon is still moving with significant velocity at the end of the simulation.

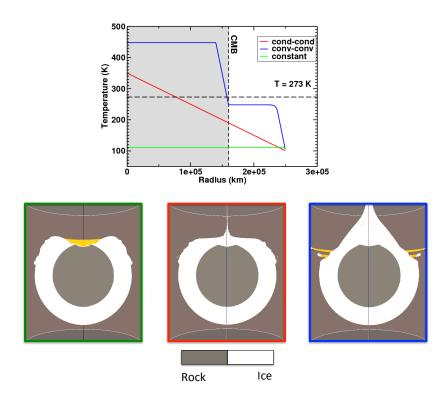


Figure 3: Material repartition one hour after the impact (bottom) for three different preimpact temperature profiles (top) (with  $v_{imp}=10v_{esc}$ ,  $R_{core}=160$  km and  $R_{imp}=25$  km). The color of the temperature profile corresponds to the color of the rectangle surrounding the material repartition snapshot.

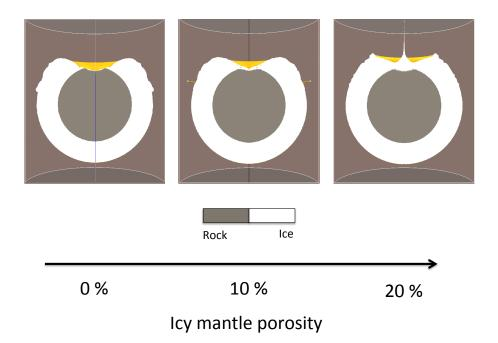


Figure 4: Material repartition as a function of the icy mantle porosity one hour after the impact  $(v_{imp} = 10v_{esc}, R_{imp} = 25 \text{ km})$ . The rocky core is represented in grey while the icy material is represented in white. In these models, the grid resolution is 1 km in all directions.

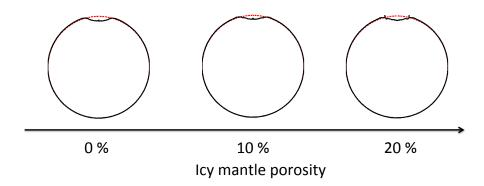


Figure 5: Rocky core morphology as a function of the icy mantle porosity (with  $R_{core}=160$  km). For each morphology, the red circle represents the pre-impact spherical shape of the impacted core.

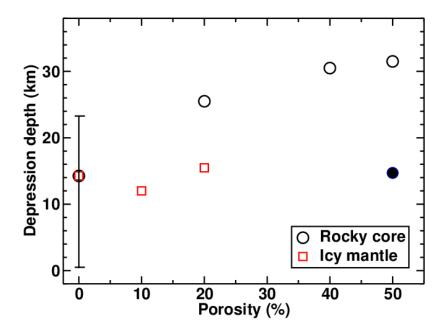


Figure 6: Depth of the impact induced depression as a function of the rocky core porosity (black circles) and as a function of the icy mantle porosity (red squares) ( $v_{imp}=10v_{esc}$  and  $R_{imp}=25$  km). The vertical line for 0% porosity represents the range of depression depths obtained when considering a 100% icy (lower value) and a 100% rocky (upper value) impactor. The black filled circle at 50% porosity represents the unrealistic case with a core radius of 160 km (while in the other cases the core radius increases with porosity).

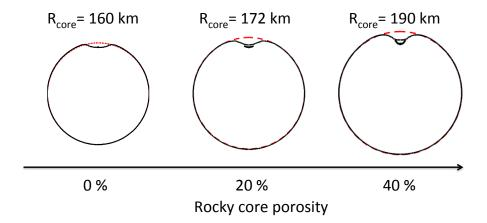


Figure 7: Rocky core morphology as a function of the rocky core porosity. For each morphology, the red circle represents the pre-impact spherical shape of the impacted core.

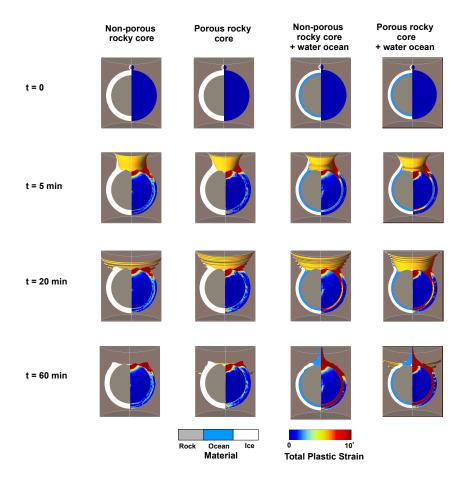


Figure 8: Material repartition (left column) and total plastic deformation (right column) as a function of time (from top to bottom) on Enceladus for  $R_{core}=200~{\rm km},~(v_{imp}=10v_{esc}$  and  $R_{imp}=25~{\rm km}).$  We consider 4 models: a non-consistent non-porous rocky core (first column), a porous rocky core with a porosity of 50 % (second column), a non-consistent non-porous rocky core overlaid by a 20 km thick water ocean (third column) and a porous rocky core with a porosity of 50 % overlaid by a 20 km thick water ocean (fourth column). In these models, the grid resolution is 1 km in all directions.

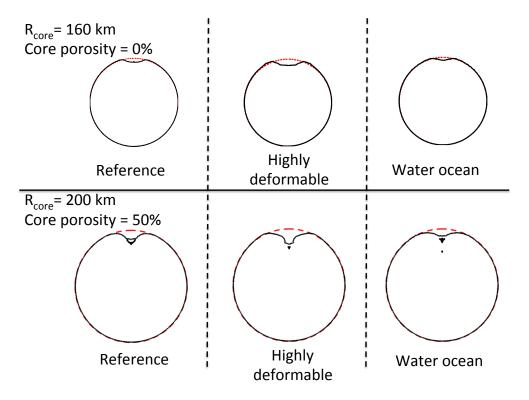


Figure 9: Rocky core morphology for different pre-impact core radii ( $R_{core}=160~{\rm km}$  (top) and 200 km (bottom)). First and third columns:  $Y_i=500~{\rm kPa}$  and  $Y_s=10~{\rm MPa}$ , second column ("highly deformable")  $Y_i=10~{\rm kPa}$  and  $Y_s=100~{\rm kPa}$ . In the third column we consider a water ocean (with a thickness of 20 km) above the rocky core. For each morphology, the red circle represents the pre-impact spherical shape of the impacted core.